

Created with a trial version of Syncfusion Essential PDF

# Hello!

am/are/is · my/your · This is . . . · How are you? · What's this in English? · Numbers 1-10 · Plurals

STARTER



Say your name.





## WHAT'S YOUR NAME?

am/are/is, my/your

1 T 1.2 Read and listen.

Sandra Hello. I'm Sandra. What's your name?

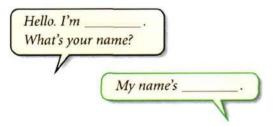
Hiro My name's Hiro. Sandra Hello, Hiro.


T 1.2 Listen and repeat.


### **GRAMMAR SPOT**

I'm = I am name's = name is What's = What is


2 Stand up and practise.







5 T 1.4 Read and listen.



T1.4 Listen and repeat.

6 T 1.5 Read and listen.



- T1.5 Listen and repeat.
- 7 Answer your teacher.
- 8 Stand up and practise.



GRAMMAR SPOT		
Write am, is, or are.		
I Sandra. How	you? This	John.
Grammar Reference 1.1	l and 1.2 p121	

## PRACTICE

#### Introductions

1 Complete the conversations.



- 1 A Hello. My name's Anna.

  What's your name?
  - B Ben.



- 2 C Hello. My \_\_\_\_\_ Carla.

  What's \_\_\_\_ name?

  D \_\_\_\_ name's David.
- T 1.6 Listen and check. Practise the conversations.



2 Complete the conversations.



1 B \_\_\_\_\_, Anna. \_\_\_\_ are you?

A Fine, thanks, Ben. \_\_\_\_\_?

B \_\_\_\_ well, thanks.



- 2 D Hi, Carla. \_\_\_\_\_\_ you?
  C \_\_\_\_\_, thanks. \_\_\_\_\_\_?
- **T1.7** Listen and check. Practise the conversations.
- 3 T1.8 Listen and number the lines in the conversation.
  - Fine, thanks.
  - ☐ I'm OK, thanks. And you?
  - Hello. My name's Rita. What's your name?
  - ☐ Hello, Tina. Hello, Mary.
  - ☐ I'm Tina, and this is Mary.
  - ☐ Hello, Rita. How are you?
  - T 1.8 Listen, check, and practise.
  - Grammar Reference 1.3 p121



- 2 T 1.9 Listen and repeat the words.
- 3 T1.10 Listen and repeat.

What's this in English?

It's a photograph.

**GRAMMAR SPOT** 

It's = It is

Work with a partner. Point to a picture. Ask and answer questions.

4 Go to things in the room. Ask your teacher.

What's this in English?

## EVERYDAY ENGLISH

## Numbers 1-10 and plurals

1 Till Read and listen. Practise the numbers.

1 one 2 two


3 three


4 four 5 five 7 seven 9 nine 10 ten 6 six

8 eight


Say the numbers round the class.

2 Write the numbers.





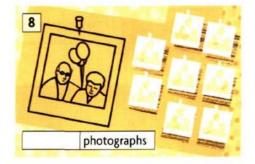


















- T1.12 Listen and check.
- 3 TIB Listen and repeat.

/s/	/z/	/ <b>IZ</b> /	
books	cars	sandwiches	
photographs	computers	houses	
students	hamburgers		
	cameras		
	televisions		
	bags		

#### **GRAMMAR SPOT** Plural Singular one book two books one sandwich ten sandwiches Grammar Reference 1.4 p121