





College of Engineering

# **COURSE SYLLABUS**

**Renewable Energy** 

**Course Code: ME 4302E** 

2<sup>nd</sup> Semester, 2021 / 2020

#### **COURSE SYLLABUS**

Course Title	Renewable Energy				
Course Code	ME 4302E				
Credit Hours	2				
Pre-requisite(s)	ME 3307 - Heat Transfer-II				
Co-requisite(s)	-				
Semester	2	Year	2021-2020		
Instructors Name	Dr.Ahmed Ali Najeeb	Alashaab			
Office Location	ME Building, Room N	o.2			
Tel. No.	009647825563296				
Email	ashaab_1977@uoanbar.edu.iq				
Lecture Times	10:30 – 11:30 Monday 10:30-12:30 Tuesday				
Office Hours	9:00AM-1:00PM T	hursday , 8:30	DAM-11:30 Monday		

#### **Course Definition**

This is an elective course for Mechanical Engineering Program. The course will cover the basic principles of Renewable Energy.

#### Course Description (as in the catalogue):

Non-renewable & Renewable Energy Resources; Advantages of non-conventional energy sources; Disadvantages of non-conventional energy sources. The Physics of Solar Radiation; Sky Radiation; Principal Definitions; Calculation of Radiation Intercepted By Surface Beam Component South Facing Horizontal & Vertical Surface Fixed South Facing Titled Surface. Non-South Facing Titled Surface Total Beam, Diffuse and Reflected Solar Radiation on a

Surface Thermal solar collectors (Flat & Concentrating Collectors); Thermal Energy Losses from Solar Collector; The amount of heat absorbed by the collector; The amount of useful thermal energy gain from the collector; Efficiency of Solar Collector. The Principal Working of PV Cell; Calculation the power of the domestic house devices; Calculation the losses power of Inverter & Converter; The number, cost and area of PV panels; The number & cost of Batteries; The cost of others equipment and accessories of PV System; The total cost of PV System for a single house. Wind Power Plant; The Principal Working of Wind Energy; Calculation Performance of wind turbine; Wind Turbine Classification; Geothermal energy; Electricity production; Flash Power Plant; Dry Steam Power Plant; Binary steam power plant; The Ground-Coupled Heat Pump (GCHS); Hydro power plant; General layout of a hydroelectric power plant; Efficiencies of hydroelectric power turbine; Classification of hydraulic turbines .; Biomass energy; Biogas Energy; Tidal Energy; Energy Conservation, Energy Tax; Building Design; Domestic Energy Consumption; Heat Transmission in Building Structures; Design Purpose for Building Space Heating under Iraqi Weather Conditions.

#### **Course Learning Outcomes:**

By the end of successful completion of this course, the student will be able to:

- 1. Describe the environmental aspects of non-conventional energy resources. In Comparison with various conventional energy systems, their prospects and limitations.
- 2. Provide a solid foundation for developing the use of renewable energy systems and . Perform an initial design of a renewable energy system.
- 3. Know the need of renewable energy resources, historical and latest developments and Compare Solar, Wind and bio energy systems, their prospects, Advantages and limitations.
- 4. Acquire the knowledge of fuel cells, wave power, tidal power and geothermal principles and applications.

## **Alignment of Course Student Learning Outcomes to Program Student Learning Outcomes**

CLOs		SOs (ABET) / NGOs (INAC)						
6263		1/i	2/ii	6/iii	3/iv	4/v	7/vi	5/vii
1. Describe the environmental aspects of	Link	4	4					
non-conventional energy resources. In Comparison with various conventional energy systems, their prospects and limitations.	Assess	Q, E,H	Q, E,H					
2. Provide a solid foundation for developing	Link	4	4					
the use of renewable energy systems and . Perform an initial design of a renewable energy system.	Assess	Q, E	Q, E					
3. Know the need of renewable energy	Link	3	3					
resources, historical and latest developments and Compare Solar, Wind and bio energy systems, their prospects, Advantages and limitations.	Assess	Q	Q					
4. Acquire the knowledge of fuel cells,	Link	3	3					
wave power, tidal power and geothermal principles and applications.	Assess	Q	Q					

Assessment Key- E: Exam, H: Homework, Q: Quiz, P: Project, DP: Design Project, R: Research, T: Teamwork, PT: Practical Training, FW: Field Work, PR: Presentation, RE: Report, S: Survey, SE: Seminar, W: Workshop, C: Conference, O: Other

# Weekly Distribution of Course Topics/Contents

Week	Topic	Comments*	Course CLO
1.	Describe the environmental aspects of non-conventional energy		
	resources. In Comparison with various conventional energy		1,2,
	systems, their prospects and limitations.		
2.	Describe the environmental aspects of non-conventional energy		
	resources. In Comparison with various conventional energy		1,2,
	systems, their prospects and limitations.		
3.	Describe the environmental aspects of non-conventional energy		1,2,3
	resources. In Comparison with various conventional energy		
	systems, their prospects and limitations.		
4.	Describe the environmental aspects of non-conventional energy		1,2,3
	resources. In Comparison with various conventional energy		
	systems, their prospects and limitations.		
5.	Provide a solid foundation for developing the use of renewable		1,2,3
	energy systems		
6.	Provide a solid foundation for developing the use of renewable		1,2,3
	energy systems		
7.	Provide a solid foundation for developing the use of renewable		1,2
	energy systems		
8.	Perform an initial design of a renewable energy system.		1,2
9.	Perform an initial design of a renewable energy system.		1,2,4
10.	Know the need of renewable energy resources, historical and		1,2
	latest developments.		
11.	Compare Solar, Wind and bio energy systems, their prospects,		1,2,4
	Advantages and limitations.		
12.	Compare Solar, Wind and bio energy systems, their prospects,		1,2
	Advantages and limitations.		
13.	Acquire the knowledge of fuel cells, wave power, tidal power		1,2,4
	and geothermal principles and applications.		
14.	Acquire the knowledge of fuel cells, wave power, tidal power		1,2,4
	and geothermal principles and applications.		
15.	Acquire the knowledge of fuel cells, wave power, tidal power		1,2,4
	and geothermal principles and applications.		

<sup>\*</sup> In the comments, you can add the relevant chapter or notes, etc.

# Scheduling of laboratory and other non-lecture sessions, including online sessions, as appropriate (if applicable)

Week	Topic	Comments
1.		
2.		

# Information on out-of-class assignments with due dates for submission

Assignment/Activity	Due Date	Comments

#### **Students' Assessment:**

Students are assessed as follows:

Assessment Tool(s)**	Date	Weight (%)
Exams		20
Quizzes		10
Homework's		10
Lab		
Final Exam		40

<sup>\*\*</sup> You can modify / add other tools relevant to the course.

#### **Course Outcome Assessment Plan:**

Course SLOs	Teaching/Learning Method(s)	Assessment Tool(s)	Performance Indicators
1	Describe the environmental aspects of non- conventional energy resources. In Comparison with various conventional energy systems, their prospects and limitations.	Lectures and tutorials	Q, E

2	. Provide a solid foundation for developing the use of renewable energy systems and . Perform an initial design of a renewable energy system.	Lectures and tutorials	Q, E
3	3. Know the need of renewable energy resources, historical and latest developments and Compare Solar, Wind and bio energy systems, their prospects, Advantages and limitations.	Lectures and tutorials	Q
4	Acquire the knowledge of fuel cells, wave power, tidal power and geothermal principles and applications.	Lectures and tutorials	Q

E: Exam, H: Homework, Q: Quiz, P: Project, DP: Design Project, R: Research, T: Teamwork, PT: Practical Training, FW: Field Work, PR: Presentation, RE: Report, S: Survey, SE: Seminar, W: Workshop, C: Conference, O: Other

# Teaching and Learning Resources: Text Book(s):

- 1. JOHN N DUFFIE" Solar Energy Thermal Process" John Wiley&Sons, 2013
- 2. SOTERIS A. KALOGIROU "Solar Energy Engineering Processes and Systems" Academic Press is an imprint of Elsevier, 2014
- 3. PETER J. LUNDE" Solar Thermal Engineering" John Wiley&Sons, 1980

#### **Recommended Readings:**

#### Other Resources:

Course supplements will be used to present extra information not covered in the textbook.

#### **Attendance policy:**

Attendance is compulsory. A student missing 3% of the total allocated course hours will receive 1<sup>st</sup> warning notice and a student missing 7% will receive 2<sup>nd</sup> warning notice. A student missing 10% will be forced to withdraw and considered failed for the current academic year (in accordance with the university regulations).


#### Plagiarism/Cheating:

Students are expected to do their own work. You are allowed to work on assignments in teams only if specified by the instructor. In other words, students are encouraged to communicate about general principles of the course, but all assigned homework must be done on an individual basis. The instructor is available to provide any assistance that you may need. Cheating is considered a serious offense by the university. You should be aware of the severe penalty for cheating.

#### Notes:

Daily homework will be due at the beginning of the next class after it is assigned unless otherwise noted in class. All homework assignments should be turned in before class begins. Work turned in late will be penalized in increments of 10% per day. Work will not be accepted beyond two days late without special coordination affected prior to the due date. Students in this course with disability requiring an accommodation should contact the professor as soon as possible or contact the head of the department.







College of Engineering

**COURSE SYLLABUS** 

# COURSE TITLE STRENGTH OF MATERIAL II

**Course Code** 

**ME 2306** 

Second Semester, 2021 / 2020

#### **COURSE SYLLABUS**

Course Title	Strength of materi	Strength of materials II				
Course Code	ME 2306	ME 2306				
Credit Hours	3 hours	3 hours				
Pre-requisite(s)	ME 2302 Strength	ME 2302 Strength of materials I				
Co-requisite(s)	Non					
Semester	second	Year	2021-2020			
Instructors Name	Mazin Yaseen Abo	ood				
Office Location						
Tel. No.	07822322077					
Email	Mazin76eng@uoanbar.edu.iq					
Lecture Times	Monday 09:30-11:30 and Wednesday 10:30-11:30					
Office Hours	Sunday to Tuesda	y 8:30-2:00				

#### **Course Description (as in the catalogue):**

Strength of materials, also called mechanics of materials, is a subject which deals with the behavior of solid objects subject to stresses and strains. The study of strength of materials often refers to various methods of calculating the stresses and strains in structural members, such as beams, columns, and shafts. The methods employed to predict the response of a structure under loading and its susceptibility to various failure modes takes into account the properties of the materials; in addition the mechanical element's macroscopic properties (geometric properties).

#### **Course Objectives**

The goals of this course are to enable students to:

1. Calculate stresses in thin and thick cylinders.

- 2. Calculate the deflection of determinate and indeterminate beams.
- 3. Explain and compute the combined stresses in different loading types.
- 4. Explain the difference between brittle and ductile material in term of failure mode.
- 5. Compute the factor of safety of different loading types.

#### **Course Learning Outcomes:**

By the end of successful completion of this course, the student will be able to:

- 1. Understand the difference of stresses in thin and thick cylinders.
- 2. Recognize the difference between deflection of determinate and indeterminate beams..
- 3. Recognize the difference between the brittle and ductile material in term of failure mode.
- 4. Draw Mohr's stress circle and computing combine stress in different type of loading.

#### **Alignment of Course Student Learning Outcomes to Program Student Learning Outcomes**

CLOs		SOs (ABET) / NGOs (INAC)						
		i	ii	iii	iv	V	vi	vii
Understand the difference of stresses	Link	4		4				
in thin and thick cylinders	Assess	Q		RE				
Pagagniza the difference between	Link	4						
Recognize the difference between deflection of determinate and indeterminate beams.	Assess	E,Q						
Pagagniza the difference between the	Link	4		4				
Recognize the difference between the brittle and ductile material in term of failure mode	Assess	E,Q		RE				
Draw Mohr's stress circle and	Link	4						
computing combine stress in different type of loading	Assess	E,Q		B :				1 DVI

Assessment KeyPractical Training,
FW: Field Work, PR: Presentation, RE: Report, S: Survey, SE: Seminar, W: Workshop, C: Conference,
O: Other

#### **Weekly Distribution of Course Topics/Contents**

Week	Topic	Comments*	CLO
1.	Deflection of determinate beams	Ch-1	2
2.	Deflection of determinate beams	Ch-1	2
3.	Deflection of indeterminate beams	Ch-2	2
4.	Deflection of indeterminate beams	Ch-2	2

Week	Topic	Comments*	CLO
5.	Deflection of indeterminate beams	Ch-2	2
6.	Thin cylinders	Ch-3	1
7.	Thin cylinders	Ch-3	1
8.	Thick cylinders	Ch-4	1
9.	Thick cylinders	Ch-4	1
10.	Thick cylinders	Ch-4	1
11.	combined stress	Ch-5	4
12.	combined stress	Ch-5	4
13.	combined stress	Ch-5	4
14.	Theories of failure	Ch-6	3
15.	Theories of failure	Ch-6	3
16.	Final Exam		

<sup>\*</sup> In the comments, you can add the relevant chapter or notes, etc.

# Scheduling of laboratory and other non-lecture sessions, including online sessions, as appropriate (if applicable)

Week	Topic	Comments	CLO
1	Deflection of simple supported beam		2
2	Deflection of simple supported beam		2
3	Deflection of cantilever beam		2
4	Deflection of cantilever beam		2
5	Deflection of built in beams		2
6	Deflection of built in beams		2
7	creep test		3
8	creep test		3

# Information on out-of-class assignments with due dates for submission

Assignment/Activity	Due Date	Comments

#### **Students' Assessment:**

Students are assessed as follows:

Assessment Tool(s)**	Date	Weight (%)
Exams		24
Quizzes		10
Homework's		6
Lab		10
Final Exam		50
Total		100%

<sup>\*\*</sup> You can modify / add other tools relevant to the course.

#### **Course Outcome Assessment Plan:**

CLOs	Teaching/Learning Method(s)	Assessment Tool(s)	Threshold
Understand the difference of	Lectures,	exams, Quizzes,	F00/
stresses in thin and thick cylinders.	Tutorials, Lab	Report	50% pass
Recognize the difference between deflection of determinate and indeterminate beams	Lectures, Tutorials	exams, Quizzes	50% pass
Recognize the difference	Lectures,	exams, Quizzes,	<b>50</b> 0/
between the brittle and ductile material in term of failure mode	Tutorials, Lab	Report	50% pass
Draw Mohr's stress circle and	Lectures,	ovame Quizzos	
computing combine stress in different type of loading	Tutorials	exams, Quizzes	50% pass

#### **Teaching and Learning Resources:**

## Text Book(s):

- 1. R.C. Hibbeler, Mechanics of Materials, Prentice Hall, 7th ed., 2007
- 2. E.J. Hearn, strength of materials. Third edition.1997

## **Recommended Readings:**

#### Other Resources:

#### Attendance policy:


Attendance is compulsory. A student missing 3% of the total allocated course hours will receive 1<sup>st</sup> warning notice and a student missing 7% will receive 2<sup>nd</sup> warning notice. A student missing 10% will be forced to withdraw and considered failed for the current academic year (in accordance with the university regulations).

#### Plagiarism/Cheating:

Students are expected to do their own work. You are allowed to work on assignments in teams only if specified by the instructor. In other words, students are encouraged to communicate about general principles of the course, but all assigned homework must be done on an individual basis. The instructor is available to provide any assistance that you may need. Cheating is considered a serious offense by the university. You should be aware of the severe penalty for cheating.

Notes:







# College of Engineering Mechanical Engineering Department

**COURSE SYLLABUS** 

Course Title: Calculus II

Course Code: ME 1207

2<sup>nd</sup> Semester, 2021 / 2020

#### **COURSE SYLLABUS**

Course Title	Calculus II				
Course Code	ME 1207				
Credit Hours	(3-3-1-0)				
Pre-requisite(s)  Calculus I, physics I					
Co-requisite(s)					
Semester	2	Year	First		
Instructors Name	Instructors Name Dr.Ahmed Ali Najeeb Alashaab				
Office Location	ME Building, Room	No.2			
Tel. No.	009647825563296				
Email	ashaab_1977@uoanbar.edu.iq				
Lecture Times	Sunday 8:30 $-$ 10:30(A), 10:30-12:30(B) , Tuesday 11:30 $-$ 1:30(A), Thursday8:30 $-$ 10:30(B)				
Office Hours	Wednesdays 8:30 –	1:30 , Thursda	y 10:30 – 1:30		

#### **Course Definition**

Calculus is the mathematical study of continuous change, in the same way that geometry is the study of shape and algebra is the study of generalizations of arithmetic operations.

#### **Course Description (as in the catalogue)**

Transcendental functions. Techniques of integration. Improper integrals. Sequences and Infinite series. Parametric equations and polar coordinates.

#### **Course Learning Outcomes:**

- 1. Evaluation of integration problems using different forms including by parts, trigonometric, partial, and root functions.
- 2. Evaluate of the indefinite and improper integrals by using different integration techniques.
- 3. To determine arc length and surface area using integration techniques and for parametric equations.
- 4. Sketching the graphs of polar equations and solving related problems including area and arc length.

5. Identifying the properties of sequences and their limits. Perform standard operations with convergent power series, including the method of differentiating and integrating term by term.

**Alignment of Course Student Learning Outcomes to Program Student Learning Outcomes** 

Course Learning Outcomes: After successfully completing		SOs (ABET) / NGOs (INAC)				1 C \		
this course, the students will be able to:	Item	1/i						5/vii
1.Evaluation of integration problems using different forms including by parts, trigonometric,	Link	3						
partial, and root functions.	Assess	н, Q, Е						
Evaluate of the indefinite and improper integrals by using different integration techniques.	Link	3						
	Assess	н, Q, Е						
3. To determine arc length and surface area using	Link	3						
integration techniques and for parametric equations.	Assess	Н, Q, Е						
4. Sketching the graphs of polar equations and	Link	3						
solving related problems including area and arc length.	Assess	H, Q, E						
5. Identifying the properties of sequences and their limits. Perform standard operations with convergent power series, including the method of differentiating and integrating term by term.		3						
		н, Q, Е						

**E:** Exam, **H:** Homework, **Q:** Quiz, **P:** Project, **DP:** Design Project, **R:** Research, **T:** Teamwork, **PT:** Practical Training, **FW:** Field Work, **PR:** Presentation, **RE:** Report, **S:** Survey, **SE:** Seminar, **W:** Workshop, **C:** Conference, **O:** Other

Pre-Requisites by Topic CALCULUS I

# **Weekly Distribution of Course Topics/Contents**

Week	Торіс	Comments*	Course
			CLO
1	Integral		1,2
2	Integral		1,2
3	Integration Techniques -Integration by Parts.		2
4	Integration Techniques- Trigonometric Integrals.		2
5	Integration Techniques- Partial Fractions		2
6	Exam		
7	Applications of Integrals-Infinite Integral, Areas		1,2
8	Applications of Integrals- Arc Length, Surface area		1,2
9	Applications of Integrals- Volumes (Disk, Washer, Shell)		<b>3</b> ,4
10	Polar Coordinates - Common Polar Coordinate Graphs		3,4
11	Polar Coordinates - Tangents with Polar Coordinates, Curves defined by parametric equations.		3,4
12	Exam		
13	Sequences and Series		5
14	Sequences and Series		5
15	Final Exam		

<sup>\*</sup> In the comments, you can add the relevant chapter or notes, etc.

# Scheduling of laboratory and other non-lecture sessions, including online sessions, as appropriate (if applicable)

Week	Topic	Comments

Information on out-of-class assignments with due dates for submission

Assignment/Activity	<b>Due Date</b>	Comments

## **Students' Assessment:**

Students are assessed as follows:

Assessment Tool(s)**	Date	Weight (%)
Quizzes, Classroom interactions, Homework, Presentation	Week-15	10%
Project	Week-7	15%
Progressive exams	Week-14	15%
Final Exam	Week-16	60%
Total		100%

<sup>\*\*</sup> You can modify / add other tools relevant to the course.

## **Course Outcome Assessment Plan:**

#	Course SLOs	Teaching/Learning Method(s)	Assessment Tool(s)	Performance Indicators
1	1.Evaluation of integration problems using different forms including by parts, trigonometric, partial, and root functions.		H, Q, E	50% pass
2	2. Evaluate of the indefinite and improper integrals by using different integration techniques.	Lectures and tutorials	H, Q, E	50% pass
3	To determine arc length and surface area using integration techniques and for parametric equations.	Lectures and tutorials	H, Q, E	50% pass
4	Sketching the graphs of polar equations and solving related problems including area and arc length.	Lectures and tutorials	H, Q, E	50% pass
5	Identifying the properties of sequences and their limits. Perform standard operations with convergent power series, including the method of differentiating and integrating term by term.	Lectures and tutorials	H, Q, E	50% pass

# **Teaching and Learning Resources:**

**Text Book(s):** Calculus, Early Transcendental By James Stewart, 8th Edition, 2016, Cengage Learning

#### **Recommended Readings:**

- 1 Advanced Engineering Mathematics, Kreyszig
- 2 Advanced Engineering Mathematics, Wyle
- 3 Further Engineering Mathematics, Stroud.

#### Other Resources:

#### **Estimated Content**

Engineering Topics 0 Credit

Engineering Science 100% 3 Credit

Engineering Design 0 Credit

#### Attendance policy:

Attendance is compulsory. A student missing 3% of the total allocated course hours will receive 1<sup>st</sup> warning notice and a student missing 7% will receive final warning notice. A student missing 10% will be forced to withdraw and considered failed for this course and the current academic year (in accordance with the university regulations).

#### Plagiarism/Cheating:

Students are expected to do their own work. You are allowed to work on assignments in teams only if specified by the instructor. In other words, students are encouraged to communicate about general principles of the course, but all assigned homework must be done on an individual basis. The instructor is available to provide any assistance that you may need. Cheating is considered a serious offense by the university. You should be aware of the severe penalty for cheating.

#### Notes:







**College of Engineering** 

**COURSE SYLLABUS** 

# APPLIED PHYSICS II ME 1302

2nd Semester, 2021 / 2020

#### **COURSE SYLLABUS**

Course Title	APPLIED PHYSICS	APPLIED PHYSICS II			
Course Code	ME 1302				
Credit Hours	(2-2-1-0)				
Pre-requisite(s)	quisite(s) Calculus I, Physics I				
Co-requisite(s)					
Semester	2 Year 2020		2020		
Instructors Name	Instructors Name Dr. sattar abed mutlag				
Office Location	Department of me	echanical engi	ineering .ME-01		
Tel. No.	07812818819				
Email	Satmutt1961@yahoo.com				
Lecture Times	Thursday 8:30 to 10:30 and Sunday 8:30 to 10:30				
Office Hours	Monday 8:30 to 1	1			

#### **Course Description (as in the catalogue):**

This is the second semester, calculus-based introductory physics course that follows ME 1203. It is a Continuation of the survey of principles of classical physics presented in ME 1203. Topics studied include Electrostatics, Electric charge and electric field, Coulomb's law, electric potentials, Capacitance and dielectric, currents, Resistance Ohm's law, Electromotive force, Direct current circuits, magnetism, Magnetic field and magnetic forces, Sources of magnetic field, Biot- Savart Law, and Ampere's law, induction, Faraday's Law, Maxwell's equations, electromagnetic radiation, wave motion, and physical and geometrical optics

#### **Course Objectives/Goals (optional):**

## **Program and Course Outcomes:**

- 1. Explain the origin of electromagnetic phenomena in view of modern atomic theory.
- 2. Define and calculate the basic physical quantities of electrostatics for the case of simple static charge distribution; namely: Coulomb's force, electrostatic field, electric Flux, electrostatic potential, voltage, and capacitance.
- 3. Represent the electric and magnetic field graphically for various charge distributions.
- 4. Draw the equipotential lines of electric potential for various simple charge configurations.
- 5. Define and calculate the basic physical quantities of Magneto statics for the case of simple steady current distribution; namely magnetic force, magnetic field, and magnetic dipole moment.

Alignment of Course Student Learning Outcomes to Program Student Learning Outcomes

CLOs		SOs (ABET) / NGOs (INAC)						
CLOS		1/i	2/ii	6/iii	3/iv	4/ <b>v</b>	7/vi	5/vii
1- Explain the origin of	Link	5		5				
electromagnetic phenomena								
in view of modern atomic	Assess	E,H,Q		E,H,Q				
theory.								
2- Define and calculate the basic	Link	5		5				
physical quantities of electrostatics for the case of simple static charge distribution; namely: Coulomb's force, electrostatic field, electric Flux, electrostatic potential, voltage, and capacitance.	Assess	E,H,Q		E,H,Q				
3- Represent the electric and	Link	5		5				
magnetic field graphically for	Assess	F 11 C		F 11 C				
various charge distributions.	ASSESS	E,H,Q		E,H,Q				
4. Draw the equipotential	Link	5		5				
	Assess	E,H,Q		E,H,Q				

CLOs	SOs (ABET) / NGOs (INAC)						
lines of electric potential for							
various simple charge							
configurations.							
5- Define and calculate the	Link	5		5			
basic physical quantities of							
Magneto statics for the case							
of simple steady current							
distribution; namely	Assess	E,H,Q		E,H,Q			
magnetic force, magnetic							
field, and magnetic dipole							
moment.							

Assessment Key- E: Exam, H: Homework, Q: Quiz, P: Project, DP: Design Project, R: Research, T: Teamwork, PT: Practical Training, FW: Field Work, PR: Presentation, RE: Report, S: Survey, SE: Seminar, W: Workshop, C: Conference, O: Other

# **Weekly Distribution of Course Topics/Contents**

Week	Торіс	Comments	Course SLO
1.	Electric charge; Coulomb's law; Superposition of forces;		1
	Electric field; Electric fields of simple geometric static		
	charge configuration; Electric field lines; Electric field		
	around conductors in e.s. equilibrium; Electric dipole field;		
	dipole moment and torque on a dipole. Concept of field;		
	Electric field flux and Gauss's law.		
2.	Electrostatics: Electric charge; Coulomb's law;		1
	Superposition of forces; Electric field; Electric fields of		
	simple geometric static charge configuration;		
3.	Electric field lines; Electric field around conductors in e.s.		1
	equilibrium; Electric dipole field; dipole moment and		
	torque on a dipole.		
4.	Electric potential energy; Electric potential difference		1,2
	(Voltage);		
5.	Concept of field; Electric field flux and Gauss's law.		1,2
	Equipotential lines; Energy stored in simple charge		

Week	Торіс	Comments	Course SLO
	configurations, Potential due Electric dipole.		
6.	Capacitors and their capacitance; Capacitors in series		2
	and in parallel; Energy stored in a capacitor		
7.	Current; resistance and Voltage; Ohm's law; Resistivity;		2
	Conductivity; Electromotive force(emf) ; Power		
	;Kirchhoff's laws; RC circuits		
8.	Gauss's law in magnetism; Lorentz's force law; Force on		2,3
	a current carrying wire; Force between current carrying		
	wires;		
9.	Torque on a current loop; Magnetic field; Magnetic field		3
	due to steady current; Magnetic dipoles; Ampere's law;		
10.	Biot- Savart Law; magnetic flux; Magnetic materials: Dia-		4
	,Para-, and Ferro-magnetism. Induced emf; Faraday's law;		
	Lenz's law; Energy stored in a magnetic field.		
11.	Eddy currents; Inductors; Mutual and self-inductance;		4
	Energy stored in an inductor; Transformers.		
12.	AC voltage and current; simple Ac circuits and		2,4
	applications		
13.	Impedance and phases. LR, LC and LRC circuits		3,4
14.	Ampere's law and displacement current; Maxwell's		5
	equations; Electromagnetic waves		
15.	Light and electromagnetic wave; Geometrical optics		5
16.	Final Exam		

<sup>\*</sup> In the comments, you can add the relevant chapter or notes, etc.

# Scheduling of laboratory and other non-lecture sessions, including online sessions, as appropriate (if applicable)

Week	Topic	Comments

Information on out-of-class assignments with due dates for submission

Assignment/Activity	Due Date	Comments

#### **Students' Assessment:**

Students are assessed as follows:

Assessment Tool(s)**	Date	Weight (%)
Semester activities. These include quizzes, classroom interactions	Week-15	10
Mid semester exam	Week-7	30
Practical sessions		
Final Exam	Week-16	60
Total		100

<sup>\*\*</sup> You can modify / add other tools relevant to the course.

#### **Course Outcome Assessment Plan:**

Course SLOs	Teaching/Learning Method(s)	Assessment Tool(s)	Performance Indicators
1-Gain knowledge about SI and customary systems.	Lectures and tutorials	H, Q, E	50% pass
2-To understand the concepts of using Newton's three laws to solve problems.	Lectures and tutorials	Н, Q, Е	50% pass
3-Represent graphically the problem of motion of a physical system using free-body diagram technique.	Lectures and tutorials	Н, Q, Е	50% pass
4. Analyse some problems of harmonic and wave motion in a wide variety of physical applications.	Lectures and tutorials	Н, Q, Е	50% pass
5-Identify the basic quantities in various mechanical physics applications.	Lectures and tutorials	Н, Q, Е	50% pass

# **Teaching and Learning Resources:**

By Topics

Text Book(s):

#### **Recommended Readings:**

- 1. Raymond A. Serway and John W. Jewett "Physics for Scientists and Engineers with Modern Physics".
- 2. H A N S C . O , and J O H N T. M A R K E R T, "Physics for Engineers and Scientists" Third Edition

#### Other Resources:


#### **Attendance policy:**

Attendance is compulsory. A student missing 3% of the total allocated course hours will receive 1<sup>st</sup> warning notice and a student missing 7% will receive 2<sup>nd</sup> warning notice. A student missing 10% will be forced to withdraw and considered failed for the current academic year (in accordance with the university regulations).

#### Plagiarism/Cheating:

Students are expected to do their own work. You are allowed to work on assignments in teams only if specified by the instructor. In other words, students are encouraged to communicate about general principles of the course, but all assigned homework must be done on an individual basis. The instructor is available to provide any assistance that you may need. Cheating is considered a serious offense by the university. You should be aware of the severe penalty for cheating.







# COLLEGE OF ENGINEERING

**COURSE SYLLABUS** 

# COURSE TITLE ARABIC LANGUAGE

**Course Code: ME 1103** 

#### **COURSE SYLLABUS**

Course Title	Arabic Language	9	
Course Code	ME 1102		
Credit Hours	(2-2-0-0)		
Pre-requisite(s)	None		
Co-requisite(s)			
Semester	2	Year	2021/ 2020
Instructors Name	Dr. sammi		
Office Location			
Tel. No.			
Email			
Lecture Times	Thursday, 8:30 am	n-10.30 am	
Office Hours	Sunday, 9:30am-1.3	30pm	Wednesday, 8:30am-11:30am

# **Course Description (as in the catalogue):**

This course aims at building students' familiarity with and competence in Arabic literature in its various genres so as to increase their ability to appreciate literature and to develop their awareness of its concepts through the study of poetry, novel and the short story.

# **Course Objectives/Goals (optional):**

The goals of this course are to enable students to:

- ✓ Cover different areas of Arabic language in order to achieve students' goals.
- ✓ Target modules will be taught for three hours per week.
- ✓ Target modules will be either skills-based, topic-based or language based.

# **Course Learning Outcomes:**

By the end of successful completion of this course, the student will be able to:

- 1. Develop academic essay writing proficiency
- 2. Promote reading skills
- 3. Expand academic vocabulary through reading
- 4. Promote critical thinking skills

#### Alignment of Course Student Learning Outcomes to Program Student Learning Outcomes

Program Learning Outcomes:  After successfully completing this course, the students	SOs (ABET) / NGOs (INAC)							
will be able to:	Item	<b>1/i</b>	2/ii	6/iii	3/iv	4/ <b>v</b>	7/vi	5/vii
1-Develop academic essay writing	Link				4			
proficiency.	Assess				н, е <b>,</b> Q			
2- Promote reading skills	Link				4			
	Assess				н, е,Q			
3-Expand academic vocabulary	Link				5			
through reading	Assess				H, E <b>,Q</b>			
4-Promote critical thinking skills.	Link				5			
The state of the s	Assess				Н, Е,Q			

Assessment Key- E: Exam, H: Homework, Q: Quiz, P: Project, DP: Design Project, R: Research, T: Teamwork, PT: Practical Training, FW: Field Work, PR: Presentation, RE: Report, S: Survey, SE: Seminar, W: Workshop, C: Conference, O: Other

#### **Weekly Distribution of Course Topics/Contents**

Week	Topic	Comments*	CLO
1.	<ul> <li>Study the text of the Quran and</li> </ul>		1
	analysis, In the language and spelling		
	and rules.		
2.	<ul> <li>the rules of writing the hamza,</li> </ul>		1
3.	<ul> <li>Written verbatim by Arab and Za -</li> </ul>		1
	Rules of number and numerical		
	adjective		

Week	Торіс	Comments*	CLO
4.	<ul> <li>punctuation</li> </ul>		2
5.	<ul> <li>the method of detection for words in</li> </ul>		2
	Arabic Dictionaries.		
6.	<ul> <li>In the applications of grammar and</li> </ul>		2
	language- the actor and his deputy.		
7.	Progressive Exam		
8.	<ul> <li>Debutante and the news Acts missing.</li> </ul>		2
9.	<ul> <li>Equated with the letters already</li> </ul>		3
	Byproducts.		
10.	Midterm Exam		
11.	<ul> <li>The case and exception.</li> </ul>		1,3
12.	<ul> <li>Ancient literary studies.</li> </ul>		3
13.	Definition of literature and its		4
	importance		
	<ul> <li>Study the texts of poetic eras (pre-</li> </ul>		
	Islamic, Islamic, Umayyad, Abbasid,		
	Andalusia.		
14.	<ul> <li>Study of ancient prose texts (speeches,</li> </ul>		4
	messages)		
	<ul> <li>examine the texts of modern poetry and</li> </ul>		
	contemporary		
15.	examine the texts of modern prose (drama,		4
	novel, article)		
16.	Final Exam		

<sup>\*</sup> In the comments, you can add the relevant chapter or notes, etc.

# Scheduling of laboratory and other non-lecture sessions, including online sessions, as appropriate (if applicable)

Week	Topic	Comments

# Information on out-of-class assignments with due dates for submission

Assignment/Activity	<b>Due Date</b>	Comments

## **Students' Assessment:**

Students are assessed as follows:

Assessment Tool(s)**	Date	Weight (%)
Semester activities. These include quizzes, classroom	Week-15	10
interactions		
Progressive exam	Week-7	10
Mid semester exam	Week-10	15
Practical session (speaking)	Week-15	5
Final Exam	Week-16	60
Total		100

<sup>\*\*</sup> You can modify / add other tools relevant to the course.

#### **Course Outcome Assessment Plan:**

	Course SLOs	Teaching/Learning Method(s)	Assessment Tool(s)	Performance Indicators
1	Reading and comprehending	Lectures and		
	expressions, short and simple	tutorials	H, E,Q	50% pass
	texts.			
	Promoting students' ability to	Lectures and		
2	speak through groups' discussion	tutorials	H,E,Q	50% pass
	and debates.			
3	Integrating the use of the Reading,	Lectures and		
	Listening, Speaking, Writing	tutorials	H, E,Q	50% pass
	language skills.			
	Demonstrating control of essential	Lectures and		
4	grammatical structures by learning	tutorials	H, E,Q	50% pass
	the style and structure of effective		11, L,Q	30% pass
	sentences.			
5	Support a classroom community	Lectures and		
	that involves constructive	tutorials	H, E,Q	50% pass
	exchange of ideas in order to			

expand academic vocabularies.
-------------------------------

## **Teaching and Learning Resources:**

Text Book(s):

#### **Recommended Readings:**

Other Resources:

#### **Attendance policy:**


Attendance is compulsory. A student missing 3% of the total allocated course hours will receive 1<sup>st</sup> warning notice and a student missing 7% will receive 2<sup>nd</sup> warning notice. A student missing 10% will be forced to withdraw and considered failed for the current academic year (in accordance with the university regulations).

#### Plagiarism/Cheating:

Students are expected to do their own work. You are allowed to work on assignments in teams only if specified by the instructor. In other words, students are encouraged to communicate about general principles of the course, but all assigned homework must be done on an individual basis. The instructor is available to provide any assistance that you may need. Cheating is considered a serious offense by the university. You should be aware of the severe penalty for cheating.

Notes:







College of Engineering

**COURSE SYLLABUS** 

# COURSE TITLE COMPUTERPROGRAMMING

Course Code ME 2310

#### **COURSE SYLLABUS**

Course Title	Computer Programming			
Course Code	ME 2310			
Credit Hours	3			
Pre-requisite(s)	ME 1204 Computer Science			
Co-requisite(s)				
Semester	2 <sup>nd</sup>	Year	2021/2020	
Instructors Name	Dr. Mohammed Ghanem Jehad			
Office Location	ME 03			
Tel. No.	07903764954			
Email	mgjehad@uoanbar.edu.iq			
Lecture Times	Sunday 8:30 AM – 10:30 AM , Tuesday 12:30 PM – 2:30 PM			
Office Hours	Wednesday 10:30 AM – 12:30 PM			

#### **Course Description (as in the catalogue):**

This course gives an introduction to programming in FORTRAN language. Language elements, data types and declaration, Arithmetic expressions, Precision. Comments, Intrinsic (built-in) procedures (functions), Simple input and output. Derived data types, Arrays (including dynamically-allocated), Logical and comparison expressions. Control statements (conditionals, loops etc.). Program units (functions, subroutines, modules). Complicated input and output, interactive and to files. Formatting and File Handling . Mathematical libraries

The goals of this course are to enable students to:

- 1. To solve problems through writing FORTRAN programs.
- 2. To be able to develop FORTRAN programs from specifications and document those program.
- 3. To understand the useful of control structures, data types, input and output process.
- 4. To know how to verify that the programs are running correctly.
- 5. To write FORTRAN programs for engineering applications.

#### **Course Learning Outcomes:**

By the end of successful completion of this course, the student will be able to:

- 1. Write simple program modules to implement single numerical methods and algorithms
- 2. Calculate solutions to mechanical engineering problems using standard numerical methods
- 3. Test program output for accuracy using hand calculations and debugging techniques
- 4. Analyze the applicability and accuracy of numerical solutions to diverse mechanical engineering problems
- 5. Synthesize multiple program modules into larger program packages
- 6. Detail numerical results into a readable format that answers specific mechanical engineering analysis and design questions

**Alignment of Course Student Learning Outcomes to Program Student Learning Outcomes** 

CLOs		SOs (ABET) / NGOs (ICAEE)						
CLOS		1/i	2/ii	6/iii	3/iv	4/v	7/vi	5/vii
1- Ability to write simple	Link	3						
program modules to implement single numerical methods and algorithms.	Assess	Q,E, HW						
2- Ability to calculate solutions	Link						3	
to mechanical engineering problems using standard numerical methods	Assess						Q,E, HW	
3- Test program output for	Link	2					2	
accuracy using hand calculations and debugging techniques applications.	Assess	Q,E, HW					Q,E, HW	
4- The ability to analyze the	Link						3	
applicability and accuracy of numerical solutions to diverse mechanical engineering problems	Assess						Q,E, HW	
5- Synthesize multiple program	Link	2						
modules into larger program packages	Assess	Q,E, HW						
6- Detail numerical results into a readable format that answers	Link	3					3	
specific mechanical engineering analysis and design questions	Assess	Q,E, HW					Q,E, HW	

Assessment Key- E: Exam, H: Homework, Q: Quiz, P: Project, DP: Design Project, R: Research, T: Teamwork, PT: Practical Training, FW: Field Work, PR: Presentation, RE: Report, S: Survey, SE: Seminar, W: Workshop, C: Conference, O: Other

Week	Topic	Comments*	CLO
1.	Programming structures, variables/data types, read /write/print statements,		1
2.	Programming structures, variables/data types, read /write/print statements,		1
3.	IF Statements.		1,2
4.	IF Statements.		1,2
5.	Do Loops.		1,2
6.	Do Loops.		1,2
7.	File Input and output and formatting		6
8.	Med Course Exam		1,2,6
9.	Arrays and Matrices		2,4
10.	Arrays and Matrices		2,4
11.	Subroutines and Functions		2,5
12.	Programs for Engineering Applications		2,5
13.	Programs for Engineering Applications		2,3
14.	Programs for Engineering Applications		2,3
15.	Programs for Engineering Applications		2,3
16.	Final Exam		2,3,4,5

<sup>\*</sup> In the comments, you can add the relevant chapter or notes, etc.

# Scheduling of laboratory and other non-lecture sessions, including online sessions, as appropriate (if applicable)

Week	Topic	Comments	CLO
1	Programming structures, variables/data types, read /write/print statements,		1
2	IF Statements Program		1,2
3	Do Loops Program		1,2
4	File Input and output and formatting		6
5	Arrays and Matrices Program		2,4
6	Subroutines and Functions		2,5
7	Programs for Engineering Applications		2,5
8	Programs for Engineering Applications		2,3
9	Programs for Engineering Applications		2,3
10	Programs for Engineering Applications		2,3

# Information on out-of-class assignments with due dates for submission

Assignment/Activity	Due Date	Comments
Exam1	Week 8	
Exam2	Week 16	

# **Students' Assessment:**

Students are assessed as follows:

Assessment Tool(s)**	Date	Weight (%)
Semester activities. These include quizzes, classroom		30
interactions		
Mid semester exam		20
Practical sessions		-
Final Exam		50
Total		

<sup>\*\*</sup> You can modify / add other tools relevant to the course.

# **Course Outcome Assessment Plan:**

CLOs	Teaching/Learning Method(s)	Assessment Tool(s)	Threshold
1- Ability to write simple program modules to implement single numerical methods and algorithms.	Lectures and tutorials	Q,E,HW	50% pass
2- Ability to calculate solutions to mechanical engineering problems using standard numerical methods	Lectures and tutorials	Q,E,HW	50% pass
3- Test program output for accuracy using hand calculations and debugging techniques applications.	Lectures and tutorials	Q,E,HW	50% pass
4- The ability to analyze the applicability and accuracy of numerical solutions to diverse mechanical engineering problems	Lectures and tutorials	Q,E,HW	50% pass
5- Synthesize multiple program modules into larger program packages	Lectures and tutorials	Q,E,HW	50% pass
6- Detail numerical results into a readable format that answers specific mechanical engineering	Lectures and tutorials	Q,E,HW	50% pass

analysis and design questions		

# **Teaching and Learning Resources:**

## **Text Book(s):**

1. University of DuhramITS,"An Introduction to Programming in FORTRAN90",2007

## **Recommended Readings:**

- 1. J.Adams,"Fortran 90 Handbook",Mc-Graw Hill Book Company 1992.
- 2. Ian D.Chivers," Introduction to Programming with Fortran", Springer ,2006.

#### Other Resources:

## **Attendance policy:**


Attendance is compulsory. A student missing 3% of the total allocated course hours will receive 1<sup>st</sup> warning notice and a student missing 7% will receive 2<sup>nd</sup> warning notice. A student missing 10% will be forced to withdraw and considered failed for the current academic year (in accordance with the university regulations).

# Plagiarism/Cheating:

Students are expected to do their own work. You are allowed to work on assignments in teams only if specified by the instructor. In other words, students are encouraged to communicate about general principles of the course, but all assigned homework must be done on an individual basis. The instructor is available to provide any assistance that you may need. Cheating is considered a serious offense by the university. You should be aware of the severe penalty for cheating.

#### Notes:







College of Engineering

**COURSE SYLLABUS** 

CALCULUS IV ME2202

 $2^{nd}$  (Spring) Semester, 2021/ 2020

# **COURSE SYLLABUS**

Course Title	Calculus IV				
Course Code	ME 2202				
Credit Hours	4				
Pre-requisite(s)	Calculus II(ME120	5), Calculus III	(ME2201)		
Co-requisite(s)	-				
Semester	2 <sup>nd</sup> (Spring) Year 2021- <b>2020</b>				
Instructors Name	Abdulrahman Mohammed Homadi, PhD				
Office Location	ME				
Tel. No.	00964 7802104019				
Email	abd.mohammed@uoanbar.edu.iq				
Lecture Times	10:30AM-12:30PM and 12:30 PM- 2:30 PM Sunday, 10:30 AM-12:30PM and 12:30PM-2:30PM Thursday				
Office Hours	9:00AM-10:00AM 8:30AM-12:30PM	•			

# Course Description (as in the catalogue):

Multiple Integrals (double and triple integrals). Laplace transforms and Inverse Laplace transforms. Systems of linear differential equations. Series solutions. Partial differential equations.

# **Course Objectives/Goals (optional):**

# **Course Learning Outcomes (CLO):**

By the end of successful completion of this course, the student will be able to:

- 1. Recognize double integrals over the rectangle and non-rectangle regions.
- 2. Determine transformation of a double integral, solve double integral in polar form and identify triple integral.
- 3. Identify the main definitions and properties of Laplace and inverse Laplace transforms.
- 4. Discover rules of partial fractions and special functions.
- 5. Determine system of Linear Differential Equations and solving systems by Laplace transforms.
- 6. Discover and use Series Solutions.

# 7. Format and solve Partial Differential Equations.

# Alignment of Course Student Learning Outcomes to Program Student Learning Outcomes

CLOs		SOs (ABET) / NGOs (INAC)						
		1/i	2/ii	6/iii	3/iv	4/v	<b>7/v</b> i	5/vii
1. Recognize double integrals over	Link	5						
the rectangle and non-rectangle regions	Assess	H, Q, E						
2. Determine transformation of a	Link	5						
double integral, solve double integral in polar form and identify triple integral.	Assess	H, Q, E						
3. Identify the main definitions and		5						
properties of Laplace and inverse Laplace transforms.	Assess	Н, Е						
4. Discover rules of partial fractions	Link	5						
and special functions.	Assess	H, Q, E						
5. Determine system of Linear	Link	5						
Differential Equations and solving systems by Laplace transforms.	Assess	H, Q, E						
6. Discover and use Series	Link	5						
Solutions.	Assess	H, E						
7. Format and solve Partial	Link	5						
Differential Equations.	Assess	H, Q, E						

Assessment Key- E: Exam, H: Homework, Q: Quiz, P: Project, DP: Design Project, R: Research, T: Teamwork, PT: Practical Training, FW: Field Work, PR: Presentation, RE: Report, S: Survey, SE: Seminar, W: Workshop, C: Conference, O: Other

# **Course Topics/Contents**

Week	Topic	Comments*	Course CLO
1.	Properties of double integrals.		1
2.	Double integrals over rectangle regions.		1
3.	Double integrals over the non-rectangle region: areas of non-rectangle regions in the plane, areas of non-rectangle regions in space.		1
4.	Transformation of a double integral, Double integral in polar form		2
5.	Triple Integrals		2
6.	Main definitions and properties: linearity, shifting, derivative, integral, multiplication, division, the initial and final value. Solving initial value problems		3
7.	Laplace transforms of some basic functions.  Inverse Laplace transforms, rules of partial fractions.		4,5

Week	Topic	Comments*	Course CLO
8.	Special functions: Heavy side unit step function, Periodic function, Dirac delta function,		5
9.	Convolution theorem		5
10.	Definitions, Elimination method, Application of Linear Algebra.		6
11.	Homogeneous linear systems, solving systems by Laplace transforms.		6
12.	Cauchy-Euler equations, Solutions about ordinary points, Solutions about singular points.		7
13.	Method of Frobenius, Second solutions and Logarithm terms		7
14.	Some mathematical models, Method of separation of variables.		7
15.	The D'Alembert solution, Fourier series solutions, Applications.		7
16.	Final Exam		

<sup>\*</sup> In the comments, you can add the relevant chapter or notes, etc.

# Scheduling of laboratory and other non-lecture sessions, including online sessions, as appropriate (if applicable)

Week	Торіс	Comments

# Information on out-of-class assignments with due dates for submission

Assignment/Activity	Due Date	Comments

# **Students' Assessment:**

Students are assessed as follows:

Assessment Tool(s)**	Date	Weight (%)
Monthly Exm	Weeks 5, 10,14	24
Quizzes	Weeks 2,4, 7,9,12,13	10
Homework	Weeks 4,9,13	6
Lab	-	0-
Final Exam	Week 16	60
Total		100

<sup>\*\*</sup> You can modify / add other tools relevant to the course.

# **Course Outcome Assessment Plan:**

Course SLOs	Teaching/Learning Method(s)	Assessment Tool(s)	Performance Indicators
1	Lectures and tutorials	E, H, Q	50% pass
2	Lectures and tutorials	E, H, Q	50% pass
3	Lectures and tutorials	E, H	50% pass
4	Lectures and tutorials	E, H, Q	50% pass
5	Lectures and tutorials	E, H, Q	50% pass
6	Lectures and tutorials	E, H	50% pass
7	Lectures and tutorials	E, H, Q	50% pass
8	Lectures and tutorials	E, H, Q	

**E**: Exam, **H**: Homework, **Q**: Quiz, **P**: Project, **DP**: Design Project, **R**: Research, **T**: Teamwork, **PT**: Practical Training, **FW**: Field Work, **PR**: Presentation, **RE**: Report, **S**: Survey, **SE**: Seminar, **W**: Workshop, **C**: Conference, **O**: Other

# **Teaching and Learning Resources:**

# Text Book(s):

Calculus, by Thomas, G.B., Finney, R.L., Weir, M.D. and Giordano, F.R., 2003.

# **Recommended Readings:**

#### **Other Resources:**

Course supplements will be used to present extra information not covered in the textbook.

## **Attendance policy:**

Attendance is compulsory. A student missing 3% of the total allocated course hours will receive 1<sup>st</sup> warning notice and a student missing 7% will receive 2<sup>nd</sup> warning notice. A student missing 10% will be forced to withdraw and considered failed for the current academic year (in accordance with the university regulations).

# Plagiarism/Cheating:

Students are expected to do their own work. You are allowed to work on assignments in teams only if specified by the instructor. In other words, students are encouraged to communicate about general principles of the course, but all assigned homework must be done on an individual basis. The instructor is available to provide any assistance that you may need. Cheating is considered a serious offense by the university. You should be aware of the severe penalty for cheating.

#### Notes:

Daily homework will be due at the beginning of the next class after it is assigned unless otherwise noted in class. All homework assignments should be turned in before class begins. Work turned in late will be penalized in increments of 10% per day. Work will not be accepted beyond two days late without special coordination affected prior to the due date. Students in this course with disability requiring an accommodation should contact the professor as soon as possible or contact the head of the department.







**College of Engineering** 

**COURSE SYLLABUS** 

# **COURSE TITLE**

Democracy

Course Code: ME 1104

2<sup>nd</sup> Semester, 2021 / 2020

# **COURSE SYLLABUS**

Course Title	Engineering Mech	Engineering Mechanics (Static)			
Course Code	ME 1104	ME 1104			
Credit Hours	(1-1-0-0)	(1-1-0-0)			
Pre-requisite(s)	1103-Human Rights				
Co-requisite(s)					
Semester	Second	Year	2021-2020		
Instructors Name	Dr. mohammed fadhel				
Office Location					
Tel. No.					
Email					
Lecture Times	Thursday, 10:30-11:30				
Office Hours					

## **Course Definition**

Democracy, in modern usage, has three senses all for a system of government where the citizens exercise power by voting. In a direct democracy, the citizens as a whole form a governing body, and vote directly on each issue, e.g. on the passage of a particular tax law. Democracy is a system of processing conflicts in which outcomes depend on what participants do, but no single force controls what occurs and its outcomes.

# **Course Description (as in the catalogue)**

This course is designed to give the student the definition of freedom and the right language and idiomatically and legitimacy of the user, Origin of the right in the eyes of Islamic law, Elements of the right and types of, Personal freedom, Intellectual freedom, Rights and economic freedoms, Islam and Slavery.

# **Course Learning Outcomes:**

By the end of successful completion of this course, the student will be able to:

- 1. Evaluate Human rights, accepts differing views
- 2. Preservation of human rights in Islam, democratic approach in Islam and its applications.
- 3. Learn what democracy?
- 4. Evaluation of relationship between human rights and democracy

•

**Alignment of Course Student Learning Outcomes to Program Student Learning Outcomes** 

CLOs		SOs (ABET) / NGOs (INAC)						
		1/i	2/ii	6/iii	3/iv	4/ <b>v</b>	7/vi	5/vii
1.Evaluate Human rights ,	Link					5		
accepts differing views	Assess					H,Q,E		
2. Preservation of human	Link					5		
rights in Islam, democratic								
approach in Islam and its Ass						H,Q,E		
applications.								
3. Learn what democracy?	Link					4		
	Assess					H,Q,E		
4.Evaluation of relationship	Link					4		
between human rights and								
democracy						H,Q,E		

Assessment Key- E: Exam, H: Homework, Q: Quiz, P: Project, DP: Design Project, R: Research, T: Teamwork, PT: Practical Training, FW: Field Work, PR: Presentation, RE: Report, S: Survey, SE: Seminar, W: Workshop, C: Conference, O: Other

# **Weekly Distribution of Course Topics/Contents**

Week	Торіс	Comments*	CLO
1.	The definition of freedom and the right		1
2.	Origin of the right in the eyes of Islamic law		1
3.	Elements and Types of the Human right		1
4.	Rights and economic freedoms		1
5.	Islam and Slavery		1,2

Week	Topic	Comments*	CLO
6.	Human rights objectives		1,2
7.	The use of freedom and the right general		4.0
	project		1,2
8.	The right of a Muslim		2
9.	The concept of freedom and democracy		2
10.	History of democracy		2
11.	The properties and principle of democracy		2
12.	Traditional Greek democracy and modern		4
	democracy		
13.	The relationship between human rights and		4
	democracy		
14.	Pressure groups		3
15.	The definition of freedom and the right		3
16.	Final Exam		

<sup>\*</sup> In the comments, you can add the relevant chapter or notes, etc.

# Scheduling of laboratory and other non-lecture sessions, including online sessions, as appropriate (if applicable)

Week	Topic	Comments	CLO

# Information on out-of-class assignments with due dates for submission

Assignment/Activity	Due Date	Comments
HW	Week 3	
HW	Week 6	
HW	Week 8	
HW	Week 12	

# **Students' Assessment:**

Students are assessed as follows:

Assessment Tool(s)**	Date	Weight (%)
Semester activities. These include quizzes,	Week-1-Week-15	15%

Assessment Tool(s)**	Date	Weight (%)
classroom interactions, attendance		
Homework	Week-3, 6, 8 &12	5%
Progressive Exams	Weeks-5, 9 &14	20%
Final Exam	Week-16	60%
Total		100%

<sup>\*\*</sup> You can modify / add other tools relevant to the course.

## **Course Outcome Assessment Plan:**

CLOs	Teaching/Learning Method(s)	Assessment Tool(s)	Threshold
Evaluate Human rights , accepts differing views.	Lectures and tutorials	E,H,Q	50% pass
Preservation of human rights in Islam, democratic approach in Islam and its applications.	Lectures and tutorials	E,H,Q	50% pass
Learn what democracy?	Lectures and tutorials	E,H,Q	50% pass
Evaluation of relationship between human rights and democracy	Lectures and tutorials	E,H,Q	50% pass

# **Teaching and Learning Resources:**

# Text Book(s):

By Topics

# **Recommended Readings:**

None

## **Other Resources:**

# **Attendance policy:**

Attendance is compulsory. A student missing 3% of the total allocated course hours will receive 1<sup>st</sup> warning notice and a student missing 7% will receive 2<sup>nd</sup> warning notice. A student missing 10% will be forced to withdraw and considered failed for the current academic year (in accordance with the university regulations).

# Plagiarism/Cheating:

Students are expected to do their own work. You are allowed to work on assignments in teams only if specified by the instructor. In other words, students are encouraged to communicate about general principles of the course, but all assigned homework must be done on an individual basis. The instructor is available to provide any assistance that you may need. Cheating is considered a serious offense by the university. You should be aware of the severe penalty for cheating.

#### Notes:

All lecture notes will be posted in the google classroom. Daily homework will be due at the beginning of the next class after it is assigned unless otherwise noted in class. All homework assignments should be turned in before class begins. Work will not be accepted beyond the due date. Written work must be done independently and must accurately represent the work of the student. All exams and quizzes are to be completed independently.







College of Engineering

**COURSE SYLLABUS** 

# COURSE TITLE FUNDAMENTALS OF ELECTRICAL ENGINEERING

**Course Code: ME 1206** 

 $2^{nd}$  Semester, 2021 / 2020

# **COURSE SYLLABUS**

Course Title	FUNDAMENTALS C	FUNDAMENTALS OF ELECTRICAL ENGINEERING			
Course Code	ME 1206				
Credit Hours	3-2-1-2				
Pre-requisite(s)	None				
Co-requisite(s)					
Semester	2	Year	2021/ <b>2020</b>		
Instructors Name	Dr.Sattar Sabry				
Office Location	Workshop Unit				
Tel. No.	07814846230				
Email					
Lecture Times	Monday 12:30 BM-2:30 AM				
Office Hours					

# Course Description (as in the catalogue):

Electrical engineering is a professional engineering discipline that generally deals with the study and application of electricity, electronics, and electromagnetism. In electrical engineering, we are often interested in communicating or transferring energy from one point to another. To do this requires an interconnection of electrical devices. Such interconnection is referred to as an electric circuit, and each component of the circuit is known as an element.

# **Course Objectives/Goals (optional):**

The goals of this course are to enable students to:

# **Course Learning Outcomes:**

By the end of successful completion of this course, the student will be able to:

- 1. Explain precisely what the fundamental circuit variables mean
- 2. Apply Kirchhoff's current and voltage laws, Ohm's law, and the terminal relations describing inductive and capacitive energy-storage elements to circuit problems.
- 3. Simplify circuits using series and parallel equivalents and using Thevenin and Norton equivalents
- **4.** Explain the physical underpinnings of capacitance and inductance.

# Alignment of Course Student Learning Outcomes to Program Student Learning Outcomes

CLOs				SOs (ABE	T) / NG	Os (INAC	)	
CLOS		1/i	2/ii	6/iii	3/iv	4/ <b>v</b>	7/vi	5/vii
Explain precisely what the fundamental circuit	Link	4		4				
variables mean	Assess	E,H,Q		E,H,Q				
Apply Kirchhoff's current	Link	4		4				
and voltage laws, Ohm's law, and the terminal relations describing inductive and capacitive energy-storage elements to circuit problems.	Assess	E,H,Q		E,H,Q				
Simplify circuits using	Link	4		4				
series and parallel equivalents and using The venin and Norton equivalents	Assess	E,H,Q		E,H,Q				
Explain the physical	Link	4		4				
underpinnings of capacitance and inductance.	Assess	E,H,Q		E,H,Q				

Assessment Key- E: Exam, H: Homework, Q: Quiz, P: Project, DP: Design Project, R: Research, T: Teamwork, PT: Practical Training, FW: Field Work, PR: Presentation, RE: Report, S: Survey, SE: Seminar, W: Workshop, C: Conference, O: Other

# **Weekly Distribution of Course Topics/Contents**

Week	Topic	Comments*	CLO
1.	Electrical quantity, resistance (Ohm's law)		1
2.	series circuit (voltage divider rule), parallel		4
	circuit (current divider rule)		1
3.	Series-parallel network. Kirchhoff's voltage		4
	law		1
4.	Kirchhoff's current law. Delta-star and star-		4.2
	delta conversions		1,2
5.	Mesh analysis (Maxwell) determinate. Super		4.2
	position theorem		1,2
6.	The venin's theorem. Norton's theorem.		
	Maximum power transfer theorem. A.C.		2
	circuit		
7.	Sinusoidal alternating wave form. General		•
	format for the sinusoidal voltage or current		3
8.	phase relation		3
9.	Response of basic R, L, and C elements to		4.2
	sinusoidal voltage or current.		1,3
10.	Complex numbers (rectangular and polar		2.2
	form)		2,3
11.	Series A.C		4
12.	circuit impedance and the phase diagram		4
13.	Resonance. Power factor		4
14.	Transistor (PNP)-(NPN)		1,4
15.	Diode (PN)		2,4
			~,¬
16.	Final Exam		

<sup>\*</sup> In the comments, you can add the relevant chapter or notes, etc.

Scheduling of laboratory and other non-lecture sessions, including online sessions, as appropriate (if applicable)

Week	Topic	Comments	CLO
1	How to write a report		1
2	Employment laboratory instrument		1
3	Ohms law		1
4	Kirchhoff's laws		2
5	Ser-par		3
6	Combination		3
7	Delta star connection		3
8	Superposition theorems		2,3
9	Theremin's theorems		4
10	Norton's theorems		4
11	Impedance element charstristics		4
12	The series RLC resonance circuit		1,4
13	The parallel RLC resonance circuit		2,3
14	Power factor		4
15	Power factor		4

# Information on out-of-class assignments with due dates for submission

Assignment/Activity	Due Date	Comments
HW	Week 4	
HW	Week 7	
HW	Week 9	
HW	Week 12	
HW	Week 14	

# Students' Assessment:

Students are assessed as follows:

Assessment Tool(s)**	Date	Weight (%)
Exams		15
Quizzes		9
Homework's		6
Lab		10
Final Exam		60
Total		100

<sup>\*\*</sup> You can modify / add other tools relevant to the course.

#### **Course Outcome Assessment Plan:**

CLOs	Teaching/Learning Method(s)	Assessment Tool(s)	Threshold
Explain precisely what the fundamental circuit variables mean	Lectures and tutorials	E,H,Q	50% pass
Apply Kirchhoff's current and voltage laws, Ohm's law, and the terminal relations describing inductive and capacitive energy-storage elements to circuit problems.	Lectures and tutorials	E,H,Q	50% pass
Simplify circuits using series and parallel equivalents and using The venin and Norton equivalents	Lectures and tutorials	E,H,Q	50% pass
Explain the physical underpinnings of capacitance and inductance.	Lectures and tutorials	E,H,Q	50% pass

# **Teaching and Learning Resources:**

## Text Book(s):

- 1. Electric Circuits, Basic Electricity by Schaum's Series
- 2. Electric Machinery Fundamentals by S. Chapman
- 3. Electrical Power Technology by Theodore Wildi

## **Attendance policy:**

Attendance is compulsory. A student missing 3% of the total allocated course hours will receive 1<sup>st</sup> warning notice and a student missing 7% will receive 2<sup>nd</sup> warning notice. A student missing 10% will be forced to withdraw and considered failed for the current academic year (in accordance with the university regulations).

# Plagiarism/Cheating:

Students are expected to do their own work. You are allowed to work on assignments in teams only if specified by the instructor. In other words, students are encouraged to communicate about general principles of the course, but all assigned homework must be done on an individual basis. The instructor is available to provide any assistance that you may

need. Cheating is considered a serious offense by the university. You should be aware of the severe penalty for cheating.

## **Notes:**

All lecture notes will be posted in the google classroom. Daily homework will be due at the beginning of the next class after it is assigned unless otherwise noted in class. All homework assignments should be turned in before class begins. Work will not be accepted beyond the due date. Written work must be done independently and must accurately represent the work of the student. All exams and quizzes are to be completed independently.







**College of Engineering** 

**COURSE SYLLABUS** 

# **COURSE TITLE**

**Engineering Drawing Course Code: ME 1208** 

 $2^{nd}$  Semester, 2021 / 2020

# **COURSE SYLLABUS**

Course Title	Engineering Drawing		
Course Code	ME 1208		
Credit Hours	3-2-2-2		
Pre-requisite(s)			
Co-requisite(s)			
Semester	2	Year	2021/ <b>2020</b>
Instructors Name	Diyar Ismael Ahme	d, PhD	
Office Location			
Tel. No.	0782 425 2227		
Email	diyar.ismael@uoanbar.edu.iq		
Lecture Times	08:30 AM-11:30 AM, T		
Office Hours	8:30 AM-10:00 AM	I, S and M	

# **Course Description (as in the catalogue):**

This course discusses the fundamental concepts of engineering graphics. It gives also an introduction to computer graphics using CAD software. The following topics are covered: Drawing conventions such as standards, line types and dimensioning; drawing of inclined and curved surfaces; deducting the orthographic views from a pictorial; drawing full and half sections; deducting an orthographic view from given two views; pictorial sketching (isometric and oblique).

# **Course Objectives/Goals (optional):**

The goals of this course are to enable students to:

1. To have the knowledge of interpretation of dimensions of different quadrant projections.

- 2. To understand the basic principles of engineering drawing.
- 3. To have the knowledge of generating the pictorial views
- 4. To understand the development of surfaces

# **Course Learning Outcomes:**

By the end of successful completion of this course, the student will be able to:

- **1.** Prepare and understand drawings.
- 2. Ability to read and prepare engineering drawings.
- **3.** Ability to make free hand sketching of objects.

Alignment of Course Student Learning Outcomes to Program Student Learning Outcomes

CLOs		1/i	2/ii	SOs (ABE	T) / NG(	Os (INAC)	7/vi	5/vii
Prepare and understand drawings.	Link	4					2	·
drawings.	Assess	E,H,Q					E,H,Q	
Ability to read and prepare	Link	4					2	
engineering drawings	Assess	E,H,Q					E,H,Q	
Ability to make free -	Link	4					2	
hand sketching of objects	Assess	E,H,Q					E,H,Q	

Assessment Key- E: Exam, H: Homework, Q: Quiz, P: Project, DP: Design Project, R: Research, T: Teamwork, PT: Practical Training, FW: Field Work, PR: Presentation, RE: Report, S: Survey, SE: Seminar, W: Workshop, C: Conference, O: Other

# **Weekly Distribution of Course Topics/Contents**

	istribution of course repres, contents		
Week	Topic	Comments*	CLO
1.	Introduction to engineering drawing	Ch 1	1
2.	Introduction to engineering drawing	Ch 1	1
3.	Using drawing tools	Ch 1	1
4.	Applied geometry	Ch 1	1
5.	Orthographic projection	Ch 1	1
6.	Orthographic writing I	Ch 1	1
7.	Orthographic writing II	Ch 2	1
8.	Pictorial sketching	Ch 2	2
9.	Pictorial sketching	Ch 2	2

Week	Topic	Comments*	CLO
10.	Orthographic reading	Ch 3	3
11.	Orthographic reading	Ch 3	3
12.	Dimensioning	Ch 3	3
13.	Dimensioning	Ch 3	1,3
14.	Section views	Ch 4	2,3
15.	Section views	Ch 4	2,3
16.	Final Exam		

<sup>\*</sup> In the comments, you can add the relevant chapter or notes, etc.

# Scheduling of laboratory and other non-lecture sessions, including online sessions, as appropriate (if applicable)

Week	Topic	Comments	CLO

# Information on out-of-class assignments with due dates for submission

Assignment/Activity	Due Date	Comments
HW	Week 4	
HW	Week 7	
HW	Week 9	
HW	Week 12	
HW	Week 14	

# **Students' Assessment:**

Students are assessed as follows:

Assessment Tool(s)**	Date	Weight (%)
Exams		15
Quizzes		9
Homework's		6
Lab		10
Final Exam		60
Total		

<sup>\*\*</sup> You can modify / add other tools relevant to the course.

#### **Course Outcome Assessment Plan:**

CLOs	Teaching/Learning Method(s)	Assessment Tool(s)	Threshold
Prepare and understand drawings.	Lectures and tutorials	E,H,Q	50% pass
Ability to read and prepare engineering drawings	Lectures and tutorials	E,H,Q	50% pass
Ability to make free - hand sketching of objects	Lectures and tutorials	E,H,Q	50% pass

## **Teaching and Learning Resources:**

## Text Book(s):

M Interpreting Engineering Drawings, Jensen, C.H. and Helsel, G.D., 7th ed., Thomson Delmar Learning, 2007

#### **Attendance policy:**

Attendance is compulsory. A student missing 3% of the total allocated course hours will receive 1<sup>st</sup> warning notice and a student missing 7% will receive 2<sup>nd</sup> warning notice. A student missing 10% will be forced to withdraw and considered failed for the current academic year (in accordance with the university regulations).

# Plagiarism/Cheating:

Students are expected to do their own work. You are allowed to work on assignments in teams only if specified by the instructor. In other words, students are encouraged to communicate about general principles of the course, but all assigned homework must be done on an individual basis. The instructor is available to provide any assistance that you may need. Cheating is considered a serious offense by the university. You should be aware of the severe penalty for cheating.

#### Notes:

All lecture notes will be posted in the google classroom. Daily homework will be due at the beginning of the next class after it is assigned unless otherwise noted in class. All homework assignments should be turned in before class begins. Work will not be accepted beyond the due date. Written work must be done independently and must accurately represent the work of the student. All exams and quizzes are to be completed independently.







College of Engineering

**COURSE SYLLABUS** 

# COURSE TITLE THEORY OF MACHINES-II

Course Code ME 3308

 $2^{nd}$  Semester, 2021 / 2020

# **COURSE SYLLABUS**

Course Title	Theory of Machines II				
Course Code	ME3308				
Credit Hours	3	3			
Pre-requisite(s)	ME 3303 - Theory of Machines I				
Co-requisite(s)	Co-requisite(s)				
Semester	2 Year 2021/ 2020				
Instructors Name	Ahmed N. Uwayed				
Office Location	ME Building, Room N	lo.2			
Tel. No.	07804928100				
Email	ahmed.noori@uoanbar.edu.iq				
Lecture Times	Sunday, 8:30am-10:30am Tuesday, 8:30am-9.30am				
Office Hours	8:30 am -10:30pm; N	onday, and 9:30	0 am -11:30pm Tuesday		

# **Course Description (as in the catalogue)**

This course introduces students to the principles and development of machinery. Using a systematic approach, the course will grant students' knowledge of the basic rules of machines and also ground the student in the regions of specialization within the discipline. Students will learn the various types of mechanisms and machines. The course will explore the applications of such phenomena like friction, energy transformation, etc. in the field of machinery.

# **Course Objectives/Goals (optional)**

The main objectives for this course are:

- 1. To give basic knowledge on kinematics and kinetics of machine elements.
- 2. Understand the principles of power transmission.
- 3. To teach students both graphical and analytical methods of motion analysis and design of planar mechanisms.

- 4. Understand of techniques for studying angular and linear motion of rotating machines.
- 5. By the end of this course student will be able to achieve complete analysis of mechanism including (cams, gears, gear trains, and belt drive)

# **Course Learning Outcomes:**

Upon the successful completion of this course, students will be able to:

- 1. To gain basic knowledge of kinematics and kinetics for planar mechanisms.
- 2. Apply the kinematic analysis in subsequent courses in the design and analysis of various machine components.
- 3. Identify gear and gear train parameters and perform analysis and kinematical design of gear trains.
- 4. To learn the analysis and design of cam system and perform static and dynamic balancing of rotating machinery.

Alignment of Course Student Learning Outcomes to Program Student Learning Outcomes

CLOs		SOs (ABET) / NGOs (INAC)						
		1/i	2/ii	6/iii	3/iv	4/ <b>v</b>	7/vi	5/vii
1.To gain basic knowledge	Link	3	3					
of kinematics and kinetics								
for planar mechanisms.	Assess	H,Q	H,Q					
2. Apply the kinematic	Link	4	3	3				
analysis in subsequent								
courses in the design and								
analysis of various machine	Assess	H,Q, E	H,Q, E	H, RE				
components								
3. Identify gear and gear	Link	4	2	2				
train parameters and perform								
analysis and kinematical	Assess	H,Q, E	H,Q, E	H, RE				
design of gear trains.								
4.To learn the analysis and	Link	4	3					
design of cam system and								
perform static and dynamic balancing of rotating	Assess	H,Q, E	H,Q, E					
machinery.		, - 4	, - 4,					

**E:** Exam, **H:** Homework, **Q:** Quiz, **P:** Project, **DP:** Design Project, **R:** Research, **T:** Teamwork, **PT:** Practical Training, **FW:** Field Work, **PR:** Presentation, **RE:** Report, **S:** Survey, **SE:** Seminar, **W:** Workshop, **C:** Conference, **O:** Other

# **Weekly Distribution of Course Topics/Contents**

Week	Topic	Comments*	Course
			CLO
1	Balancing of rotating masses	Ch. 1	1, 2
2	Balancing of rotating masses	Ch. 1	1, 2
3	Balancing of rotating masses	Ch. 1	1, 2
4	Spur Gearing	Ch. 2	3
5	Spur Gearing	Ch. 2	3
6	Spur Gearing	Ch. 2	3
7	Gear trains	Ch. 3	4
8	Gear trains	Ch. 3	4
9	Gear trains	Ch. 3	4
10	Belt drive	Ch. 4	4
11	Belt drive	Ch. 4	4
12	Belt drive	Ch. 4	4
13	Belt drive	Ch. 4	4
14	Cams	Ch. 5	4
15	Cams	Ch. 5	4
16	Final Exam		

<sup>\*</sup> In the comments, you can add the relevant chapter or notes, etc.

# Scheduling of laboratory and other non-lecture sessions, including online sessions, as appropriate (if applicable)

Week	Topic	Comments
1	Statistical procedure to find the best fit for a set of experimental data.	Students are set up in three groups (A, B, and
2	Statistical procedure to find the best fit for a set of experimental data.	C)
3	Statistical procedure to find the best fit for a set of experimental data.	
4	Static balancing of rotating masses.	
5	Static balancing of rotating masses.	
6	Static balancing of rotating masses.	
7	Dynamic balancing of rotating masses.	
8	Dynamic balancing of rotating masses.	
9	Dynamic balancing of rotating masses.	
10	Determination of moment of inertia of a flywheel.	
11	Determination of moment of inertia of a flywheel.	
12	Determination of moment of inertia of a flywheel.	

13	Cams.	
14	Cams.	
15	-	

# Information on out-of-class assignments with due dates for submission

Assignment/Activity	Due Date	Comments
H.W.	Week 3	
H.W.	Week 6	
H.W.	Week 10	
H.W.	Week 13	
H.W.	Week 14	

# **Students' Assessment:**

Students are assessed as follows:

Assessment Tool(s)**	Date	Weight (%)
Progress exams		24
Quizzes		10
Homework's		6
Lab		10
Final Exam		50
Total		100%

<sup>\*\*</sup> You can modify / add other tools relevant to the course.

# **Course Outcome Assessment Plan:**

#	Course SLOs	Teaching/Learning Method(s)	Assessment Tool(s)	Performance Indicators
1	To gain basic knowledge of kinematics and kinetics for planar mechanisms.		H, Q	50% pass
2	Apply the kinematic analysis in subsequent courses in the design and analysis of various machine components		H, Q, E, RE	50% pass
3	Identify gear and gear train parameters and perform analysis and kinematical design of gear trains.	Lectures and tutorials	H, Q, E, RE	50% pass
4	To learn the analysis and design of cam system and perform static and dynamic		H, Q, E	50% pass

# **Teaching and Learning Resources:**

#### Text Book(s):

- 1. Mechanics of Machines: Elementary theory and examples. By: J. Hannah and R.C. Stephens.
- 2. Mechanics of Machines: Advanced theory and examples. By: J. Hannah and R.C. Stephens.

## **Recommended Readings:**

- 3. Kinematics and Dynamics of Machines. By: G.H. Martin.
- 4. Theory of Machine. By: R.S. Khurmi and J. K. Gupta.

#### Other Resources:

# Attendance policy:

Attendance is compulsory. A student missing 3% of the total allocated course hours will receive 1st warning notice and a student missing 7% will receive final warning notice. A student missing 10% will be forced to withdraw and considered failed for this course and the current academic year (in accordance with the university regulations).

## Plagiarism/Cheating:

Students are expected to do their own work. You are allowed to work on assignments in teams only if specified by the instructor. In other words, students are encouraged to communicate about general principles of the course, but all assigned homework must be done on an individual basis. The instructor is available to provide any assistance that you may need. Cheating is considered a serious offense by the university. You should be aware of the severe penalty for cheating.







College of Engineering

# **COURSE SYLLABUS**

**Course Title:** 

# **MANUFACTURING PROCESSES**

**Course Code: ME 3305** 

2<sup>nd</sup> Semester, 2021 / 2020

# **COURSE SYLLABUS**

Course Title	Manufacturing Processes			
Course Code	ME 3305			
Credit Hours	(3-3-1-0)			
Pre-requisite(s)	Physics -1 ME 1203, Chemistry ME 1205			
Co-requisite(s)				
Semester	2	Year	2021-2020	
Instructors Name	Dr. zinah Jumaah Ahmed			
Office Location	Room MECR 17– Mechanical Engineering Department.			
Tel. No.	07736526196			
Email	Zinah.j.ahmed@uoanbar.edu.iq			
Lecture Times	Monday, 10:30-12:30, Wednesday 9:30-11:30			
Office Hours	Monday 8:30 AM-10:00 AM and Wednesday 8:30 AM-9:30 AM and 11:30 AM-1:30 PM			

# **Course Description (as in the catalogue):**

industrial safety, measuring instruments, the production or Extraction of metallic materials (ferrous and nonferrous), manufacturing operations, basic - plumbing, sand, die and Centrifugal Casting. Deformation process (Rolling, forging, Extrusion, wire and rod Drawing and sheet metal deformation). Metal Machining (turning, drilling, and milling). Welding process (Arc welding, gas welling and spot welling).

# **Course Learning Outcomes:**

By the end of successful completion of this course, the student will be able to:

1. To gain information about different bulk deformation processes (forging, rolling,

extrusion, drawing)

- 2. To gain knowledge about the nonconventional machining processes
- 3. An ability to understand the theory of metal machining

**Alignment of Course Student Learning Outcomes to Program Student Learning Outcomes** 

CLOs		SOs (ABET) / NGOs (INAC)						
		1/i	2/ii	6/iii	3/iv	4/ <b>v</b>	7/vi	5/vii
To gain information about different bulk deformation processes (forging, rolling, extrusion, drawing)	Link		4	4				
	Assess		H, Q	H, Q,				
To gain knowledge about the nonconventional machining	Link		4					
processes	Assess		H, Q, RE					
An ability to understand the	Link	5		5				
theory of metal machining	Assess	H, Q, E		H, Q, E				
	Link							
	Assess							

Assessment Key- E: Exam, H: Homework, Q: Quiz, P: Project, DP: Design Project, R: Research, T: Teamwork, PT: Practical Training, FW: Field Work, PR: Presentation, RE: Report, S: Survey, SE: Seminar, W: Workshop, C: Conference, O: Other

# **Weekly Distribution of Course Topics/Contents**

Week	Topic	Comments*	CLO
1.	Tensile properties		1, 3
2.	Compression properties		1, 3
3.	Shear properties		1, 3
4.	Hardness		3
5.	Effect of Temperature on Properties		2,3
6.	Fluid Properties		2
7.	Bulk deformation		1
8.	Rolling		1
9.	Rolling		1, 3
10.	Forging		1
11.	Forging		1, 3
12.	Extrusion		1
13.	Extrusion		1, 3
14.	WIRE AND BAR DRAWING		1
15.	Examination		
16.	Final Exam		

<sup>\*</sup> In the comments, you can add the relevant chapter or notes, etc.

# Scheduling of laboratory and other non-lecture sessions, including online sessions, as appropriate (if applicable)

Week	Topic	Comments

# Information on out-of-class assignments with due dates for submission

Assignment/Activity	Due Date	Comments
RE	Week 8	

#### **Students' Assessment:**

Students are assessed as follows:

Assessment Tool(s)**	Date	Weight (%)
Exams		24
Quizzes		10
Homework's		4
Report		2
Final Exam		60
Total		100

<sup>\*\*</sup> You can modify / add other tools relevant to the course.

#### **Course Outcome Assessment Plan:**

Course SLOs	Teaching/Learning Method(s)	Assessment Tool(s)	Performance Indicators
To gain information about different	Lectures and tutorials		500/
bulk deformation processes (forging, rolling, extrusion, drawing)		H, Q, RE	50% pass
To gain knowledge about the nonconventional machining processes	Lectures and tutorials	H, Q	50% pass
An ability to understand the theory of metal machining	Lectures and tutorials	H, Q, E	50% pass

#### **Teaching and Learning Resources:**

#### Text Book(s):

- Fundamentals of Modern Manufacturing" Fourth Edition by Mikell P. Groover
- Manufacturing Engineering and Technology by Kalpakjian
- Materials and Processes in Manufacturing by E.P Degarmo

#### Attendance policy:

Attendance is compulsory. A student missing 3% of the total allocated course hours will receive 1<sup>st</sup> warning notice and a student missing 7% will receive 2<sup>nd</sup> warning notice. A student missing 10% will be forced to withdraw and considered failed for the current academic year (in accordance with the university regulations).


#### Plagiarism/Cheating:

Students are expected to do their own work. You are allowed to work on assignments in teams only if specified by the instructor. In other words, students are encouraged to communicate about general principles of the course, but all assigned homework must be done on an individual basis. The instructor is available to provide any assistance that you may need. Cheating is considered a serious offense by the university. You should be aware of the severe penalty for cheating.

#### Notes:

All lecture notes will be posted in the google classroom. Daily homework will be due at the beginning of the next class after it is assigned unless otherwise noted in class. All homework assignments should be turned in before class begins. Work will not be accepted beyond the due date. Written work must be done independently and must accurately represent the work of the student. All exams and quizzes are to be completed independently.







College of Engineering

# **COURSE SYLLABUS**

**Course Title:** 

# **ENGLISH LANGUAGE IV**

**Course Code: ME4101** 

#### **COURSE SYLLABUS**

Course Title	English Language	English Language IV					
Course Code	ME 4101	ME 4101					
Credit Hours	2						
Pre-requisite(s)	ME 3101- English I	Language-III					
Co-requisite(s)							
Semester	2 Year 2021- <b>2020</b>						
Instructors Name	Dr. zinah Jumaah Ahmed						
Office Location	Room MECR 17– Mechanical Engineering Department.						
Tel. No.	07736526196						
Email	Zinah.j.ahmed@uoanbar.edu.iq						
Lecture Times	Thursday, 12:30-2:30 PM						
Office Hours	Monday 8:30 AM-1 11:30 AM-1:30 PM		Wednesday 8:30 AM-9:30 AM and				

# **Course Description (as in the catalogue):**

In general, this course (English language) is devoted to achieve the academic oral and written communication to the standard required at university level. Within this course, all of essential English skills (Reading, Listening, Speaking and writing) are developed. An integrated syllabus, motivating topics and clearly focused tasks together with what has done in classroom enable students to apply critical thinking skills to a wide range of challenging subjects from diverse scientific disciplines. Course activities include writing different types of topics (academic reports, emails& letters and so on), acquiring advanced academic vocabulary, and getting involved in group discussions and debates. In addition, the course also includes other skills to consolidate the main skills, such as further readings in mechanical engineering.

### **Course Learning Outcomes:**

By the end of successful completion of this course, the student will be able to:

- 1. Reading and comprehending expressions, simple and complex texts.
- 2. Promoting students' ability to speak through groups' discussion and debates.
- 3. Integrating the use of the Reading, Listening, Speaking, Writing language skills.
- 4. Demonstrating control of essential grammatical structures by learning the style and structure of effective sentences.
- 5. Support a classroom community that involves constructive exchange of ideas in order to expand academic vocabulary.

**Alignment of Course Student Learning Outcomes to Program Student Learning Outcomes** 

CLOs		SOs (ABET) / NGOs (INAC)						
		1/i	2/ii	6/iii	3/iv	4/ <b>v</b>	7/vi	5/vii
Reading and comprehending expressions, simple and	Link				4			
complex texts.	Assess				H, Q, E			
Promoting students' ability to speak through groups'	Link				3			
discussion and debates.	Assess				H, Q			
Integrating the use of the Reading, Listening, Speaking, Writing language skills.	Link				5			
	Assess				H, Q, R E			
Demonstrating control of essential grammatical	Link				1			
structure of effective sentences.	Assess				H, Q, E			
Support a classroom community that involves	Link				2			
constructive exchange of ideas in order to expand academic vocabulary.	Assess				H, Q, E			
	Link							
	Assess							

Assessment Key- E: Exam, H: Homework, Q: Quiz, P: Project, DP: Design Project, R: Research, T: Teamwork, PT: Practical Training, FW: Field Work, PR: Presentation, RE: Report, S: Survey, SE: Seminar, W: Workshop, C: Conference, O: Other

# **Weekly Distribution of Course Topics/Contents**

Week	Topic	Comments*	CLO
1.	Unit 1: No place like home		1, 2, 3, 4, 5
2.	Unit 2: Been there, done that!		1, 2, 3, 4, 5
3.	Unit 3: What a story!		1, 2, 3, 4, 5
4.	Unit 4: Nothing but the truth		1, 2, 3, 4, 5
5.	Unit 5: An eye to the future		1, 2, 3, 4, 5
6.	Unit 6: Making it big		1, 2, 3, 4, 5
7.	Unit 7: Getting on together		1, 2, 3, 4, 5
8.	Unit 8: Going to extremes		1, 2, 3, 4, 5
9.	Unit 9: Things aren't what they used to be!		1, 2, 3, 4, 5
10.	Unit 9: Things aren't what they used to be!		1, 2, 3, 4, 5
11.	Unit 10: Risking life and limb		1, 2, 3, 4, 5
12.	Unit 10: Risking life and limb		1, 2, 3, 4, 5
13.	Unit 11: In your dreams		1, 2, 3, 4, 5
14.	Unit 12: It's never too late		1, 2, 3, 4, 5
15.	Unit 12: It's never too late		1, 2, 3, 4, 5
16.	Final Exam		

<sup>\*</sup> In the comments, you can add the relevant chapter or notes, etc.

# Scheduling of laboratory and other non-lecture sessions, including online sessions, as appropriate (if applicable)

Week	Topic	Comments

# Information on out-of-class assignments with due dates for submission

Assignment/Activity	Due Date	Comments
HW	Week 4	
HW	Week 7	
RE	Week 8	
HW	Week 9	
HW	Week 12	

#### **Students' Assessment:**

Students are assessed as follows:

Assessment Tool(s)**	Date	Weight (%)
Exams		24
Quizzes		10
Homework's		4
Report		2
Final Exam		60
Total		100

<sup>\*\*</sup> You can modify / add other tools relevant to the course.

#### **Course Outcome Assessment Plan:**

Course SLOs	Teaching/Learning Method(s)	Assessment Tool(s)	Performance Indicators
Reading and comprehending expressions, simple and complex texts	Lectures and tutorials	Н, Q, Е	50% pass
Promoting students' ability to speak through groups' discussion and debates.	Tutorials	Н, Q	50% pass
Integrating the use of the Reading, Listening, Speaking, Writing language skills.	Lectures and tutorials	H, Q, RE	50% pass
Demonstrating control of essential grammatical structures by learning the style and structure of effective sentences.	Lectures and tutorials	Н, Q, Е	50% pass
Support a classroom community that involves constructive exchange of ideas in order to expand academic vocabulary	Lectures and tutorials	Н, Q, Е	50% pass

# **Teaching and Learning Resources:**

# Text Book(s):

• Soars, John and Liz, (2011), New Headway Plus, Special Edition, (Plus/ Upper-Intermediate Level, Oxford University Press

#### Attendance policy:

Attendance is compulsory. A student missing 3% of the total allocated course hours will receive 1<sup>st</sup> warning notice and a student missing 7% will receive 2<sup>nd</sup> warning notice. A student missing 10% will be forced to withdraw and considered failed for the current academic year (in accordance with the university regulations).

#### Plagiarism/Cheating:

Students are expected to do their own work. You are allowed to work on assignments in teams only if specified by the instructor. In other words, students are encouraged to communicate about general principles of the course, but all assigned homework must be done on an individual basis. The instructor is available to provide any assistance that you may need. Cheating is considered a serious offense by the university. You should be aware of the severe penalty for cheating.

#### Notes:

All lecture notes will be posted in the google classroom. Daily homework will be due at the beginning of the next class after it is assigned unless otherwise noted in class. All homework assignments should be turned in before class begins. Work will not be accepted beyond the due date. Written work must be done independently and must accurately represent the work of the student. All exams and quizzes are to be completed independently.







College of Engineering

**COURSE SYLLABUS** 

# **COURSE TITLE**Control Systems

Course Code: ME 4309

#### **COURSE SYLLABUS**

Course Title	Control Systems	Control Systems				
Course Code	ME 4309					
Credit Hours	2	2				
Pre-requisite(s)	ME 2202 Calculus –IV, ME 3301 - Engineering Analysis					
Co-requisite(s)						
Semester	Second	Second Year 2021-2020				
Instructors Name	Dr. Khaldoon F. E	Brethee				
Office Location	Room ME04– Mechanical Engineering Department.					
Tel. No.	07816664421					
Email	Khaldon77m@uoanbar.edu.iq					
Lecture Times	Sunday, Monday,	Sunday, Monday, 10:30-12:30				
Office Hours	Tuesday, Wednes	day: 10:30-12	:30			

#### **Course Definition**

Engineering control is the study of the analysis and regulation of the output behaviors of dynamical systems subject to input signals. It involves the design of engineering products or systems where a requirement is to accurately control some quantity. It is essential for students pursuing degrees in electrical, mechanical, aerospace, biomedical, or chemical engineering. Control systems are found in a broad range of applications within these disciplines, from aircraft and spacecraft to robots and process control systems.

#### Course Description (as in the catalogue)

- 1. Demonstrate an understanding of the fundamentals of (feedback) control systems.
- 2. Determine and use models of physical systems in forms suitable for use in the analysis and design of control systems.
- 3. Express and solve system equations in state-variable form (state variable models).
- 4. Determine the time and frequency-domain responses of first and second-order systems to step and sinusoidal (and to some extent, ramp) inputs.
- 5. Determine the (absolute) stability of a closed-loop control system.
- 6. Apply root-locus technique to analyze and design control systems.

#### **Course Learning Outcomes:**

By the end of successful completion of this course, the student will be able to:

- 1. Identify open and closed loop control system and formulate mathematical model for physical systems.
- 2. Interpret and apply block diagram representations of control systems and compute their stability based on Routh array test.
- 3. Use Evans root locus techniques in control design for real world systems and analyze the performance of system using Frequency response methods
- 4. Learn how to identify various measurement systems, errors of measurement, as well as explain working principles of sensors and transducers.

**Alignment of Course Student Learning Outcomes to Program Student Learning Outcomes** 

CLOs			SOs (ABET) / NGOs (INAC)						
			1/i	2/ii	6/iii	3/iv	4/ <b>v</b>	7/ <b>v</b> i	5/vii
1.	Identify open and closed loop control system and	Link	3	2					
	formulate mathematical model for physical systems.	Assess	<b>Н,Q,E</b>	н,е					
2.	Interpret and apply block	Link	2	3					
	diagram representations of control systems and compute their stability based on Routh array test.	Assess	<b>Н,Q,</b> E	н, ү, Е					
3.	Use Evans root locus	Link	3	3					
	techniques in control design for real world systems and analyze the performance of system using Frequency response methods	Assess	H,Q,E	H,Q,E					
4.	Learn how to identify	Link	1	2					
	various measurement systems, errors of measurement, as well as explain working principles of sensors and transducers.	Assess	Н, Е	н, Е					

Assessment Key- E: Exam, H: Homework, Q: Quiz, P: Project, DP: Design Project, R: Research, T: Teamwork, PT: Practical Training, FW: Field Work, PR: Presentation, RE: Report, S: Survey, SE: Seminar, W: Workshop, C: Conference, O: Other

# **Weekly Distribution of Course Topics/Contents**

Week	Topic	Comments*	CLO
1.	Introduction to automatic control system	CH1	1
2.	Representation of control components	CH1	1
3.	Representation of control systems	CH1	
	<ul><li>- Mass, spring damper system</li></ul>		
	• - Hydraulic system		4.0
	• - Pneumatic system		1,2
	• - Electrical system		
	- Thermal system		
4.	Steady-state operation	CH2	1
5.	Laplace transformer	CH2	1,2
6.	Transient and steady-state responses	CH2	1,2
7.	Transient and steady-state responses	CH2	1,2
8.	Steady-state errors in control systems	CH2	2
9.	Steady-state errors in control systems	CH2	2
10.	Stability of control systems	CH3	2
11.	Stability of control systems	CH3	2
12.	The rout locus method	CH4	3
13.	The rout locus method	CH4	3
14.	Measurement systems	CH5	4
15.	Measurement systems	CH5	4
16.	Final Exam		

<sup>\*</sup> In the comments, you can add the relevant chapter or notes, etc.

# Scheduling of laboratory and other non-lecture sessions, including online sessions, as appropriate (if applicable)

Week	Topic	Comments	CLO

# Information on out-of-class assignments with due dates for submission

Assignment/Activity	Due Date	Comments
HW	Week 3	
HW	Week 6	
HW	Week 8	
HW	Week 12	

#### **Students' Assessment:**

Students are assessed as follows:

Assessment Tool(s)**	Date	Weight (%)
Semester activities. These include quizzes,	Week-1-Week-15	15%
classroom interactions, attendance		(Q=10%; int.=3%,
		att.=2%)
Homework	Week-3, 6, 8 &12	5%
Progressive Exams	Weeks-5, 9 &14	20%
Final Exam	Week-16	60%
Total		100%

<sup>\*\*</sup> You can modify / add other tools relevant to the course.

#### **Course Outcome Assessment Plan:**

CLOs	Teaching/Learning Method(s)	Assessment Tool(s)	Threshold
Identify open and closed loop control system and formulate mathematical model for physical systems.	Lectures and tutorials	E,H,Q	50% pass
Interpret and apply block diagram representations of control systems and compute their stability based on Routh array test.	Lectures and tutorials	E,H,Q	50% pass
Use Evans root locus techniques in control design for real world systems and analyze the performance of system using Frequency response methods	Lectures and tutorials	E,H,Q	50% pass
Learn how to identify various measurement systems, errors of measurement, as well as explain working principles of sensors and transducers.	Lectures and tutorials	E, Q	50% pass

# **Teaching and Learning Resources:**

# Text Book(s):

Ogata, K. (2010). *Modern control engineering* (Vol. 5). Upper Saddle River, NJ: Prentice hall.

#### **Recommended Readings:**

- 1. Automatic Control Engineering, First Edition 1961, by Francis H. Raven, McGraw Hill.
- 2. Modern Control Systems, Twelfth Edition 2011, by Richard C. Dorf and Robert H. Bishop, Prentice Hall.
- 3. Measurement Systems Applications and Design, 5th edition 2003, by E. Doebelin, McGraw Hill.

#### Other Resources:

#### Attendance policy:

Attendance is compulsory. A student missing 3% of the total allocated course hours will receive 1<sup>st</sup> warning notice and a student missing 7% will receive 2<sup>nd</sup> warning notice. A student missing 10% will be forced to withdraw and considered failed for the current academic year (in accordance with the university regulations).

#### Plagiarism/Cheating:

Students are expected to do their own work. You are allowed to work on assignments in teams only if specified by the instructor. In other words, students are encouraged to communicate about general principles of the course, but all assigned homework must be done on an individual basis. The instructor is available to provide any assistance that you may need. Cheating is considered a serious offense by the university. You should be aware of the severe penalty for cheating.

#### Notes:

All lecture notes will be posted in the google classroom. Daily homework will be due at the beginning of the next class after it is assigned unless otherwise noted in class. All homework assignments should be turned in before class begins. Work will not be accepted beyond the due date. Written work must be done independently and must accurately represent the work of the student. All exams and quizzes are to be completed independently.







College of Engineering

**COURSE SYLLABUS** 

# **COURSE TITLE**

Design of Machine Elements II
Course Code: ME 4306

2<sup>nd</sup> Semester, 2021 / 2020

#### **COURSE SYLLABUS**

Course Title	Design of Machine	Design of Machine Elements II				
Course Code	ME 4306	ME 4306				
Credit Hours	3	3				
Pre-requisite(s)	ME 4301 Design of Machine Elements-I					
Co-requisite(s)						
Semester	2 Year 2021/ <b>2020</b>					
Instructors Name	Arz Yahya Rzayyig	, PhD				
Office Location						
Tel. No.	07835556246					
Email	arzrzayeg@uoanbar.edu.iq					
Lecture Times	10:30 AM-12:30 AM, S and T					
Office Hours	8:30 AM-10:00 AM	I and 12:30 PM	I-1:30 PM, S and T			

#### **Course Description (as in the catalogue):**

Fundamentals of gears are included to address the design of compound gear trains to achieve specified gear ratios. The discussion of the relationship between torque, speed, and power is clarified. Design of rolling bearing introduces the invariant, the statistical distribution of life as well as some useful deterministic equations addressing load versus life at constant reliability. The importance of lubrication in reducing friction, wear, and heating of machine parts that move relative to each other is explained. Recent metallurgy developments in bearing materials combined with increased knowledge of the lubrication process give a possibility to design journal bearings with satisfactory lives with very good reliabilities. This course discusses the more frequently used types of springs, their necessary parametric relationships, and their design. Moreover, the course provides a classical treatment on the design of machine elements such as brakes, clutches, and flywheels, and their applications by presenting established design methodologies as set by the appropriate organizations.

#### **Course Objectives/Goals (optional):**

The goals of this course are to enable students to:

- 1. To introduce students to the design and theory of common machine elements and to give students experience in solving design problems involving machine elements.
- To combine forces, moments, torques, stress and strength information to develop ability to analyze, design and/or select machine elements. With attention to safety, reliability, and societal and fiscal aspects.
- 3. To require the student to prepare professional quality solutions and presentations to effectively communicate the results of analysis and design.
- 4. To be acquainted with standards, safety, reliability, importance of dimensional parameters and manufacturing aspects in mechanical design.

#### **Course Learning Outcomes:**

By the end of successful completion of this course, the student will be able to:

- 1. Recognize the fundamentals of the theory of lubrication and journal bearings
- Design of specific mechanical elements including: gears, gear trains, clutches, coupling, brakes, springs, ropes and chains drives.
- 3. Recognize the fundamentals of the Rolling-Contact Bearings.
- 4. Design and evaluation of a machine component that is created to satisfy a specific need.

  Also, gain an appreciation for and become proficient in applying the final steps of the engineering design process.

**Alignment of Course Student Learning Outcomes to Program Student Learning Outcomes** 

CLOs		SOs (ABET) / NGOs (INAC)						
6203		1/i	2/ii	6/iii	3/iv	4/ <b>v</b>	7/vi	5/vii
Recognize the fundamentals of the theory of lubrication and journal bearings	Link		4					
	Assess		E,H,Q					
Design of specific mechanical elements including: gears, gear trains, clutches, coupling, brakes, springs, ropes and chains drives	Link		4					
	Assess		E,H,Q					
Recognize the fundamentals of the Rolling-Contact Bearings.	Link		2					
the Rolling-Contact Dearings.	Assess		E,H,Q					
Design and evaluation of a machine component that is	Link		2					
created to satisfy a specific need. Also, gain an appreciation for and become proficient in applying the final steps of the engineering design process.	Assess		E,H,Q					

Assessment Key- E: Exam, H: Homework, Q: Quiz, P: Project, DP: Design Project, R: Research, T: Teamwork, PT: Practical Training, FW: Field Work, PR: Presentation, RE: Report, S: Survey, SE: Seminar, W: Workshop, C: Conference, O: Other

**Weekly Distribution of Course Topics/Contents** 

Week	Topic	Comments*	CLO
1.	Mechanical Springs	Ch 1	1
2.	Mechanical Springs	Ch 1	1
3.	Mechanical Springs	Ch 1	1
4.	Rolling-Contact Bearings	Ch 2	1
5.	Rolling-Contact Bearings	Ch 2	1
6.	Rolling-Contact Bearings	Ch 2	1
7.	Lubrication and Journal Bearings	Ch 3	1
8.	Lubrication and Journal Bearings	Ch 3	2
9.	Lubrication and Journal Bearings	Ch 3	2
10.	Gears-General	Ch 4	3
11.	Gears-General	Ch 4	3
12.	Spur, Helical, Bevel, and Worm Gears	Ch 5	3
13.	Spur, Helical, Bevel, and Worm Gears	Ch 5	4
14.	Clutches, Brakes, Couplings, and Flywheels	Ch 6	4
15.	Clutches, Brakes, Couplings, and Flywheels	Ch 6	4
16.	Final Exam		

<sup>\*</sup> In the comments, you can add the relevant chapter or notes, etc.

# Scheduling of laboratory and other non-lecture sessions, including online sessions, as appropriate (if applicable)

Week	Topic	Comments	CLO

# Information on out-of-class assignments with due dates for submission

Assignment/Activity	Due Date	Comments
HW	Week 4	
HW	Week 7	
HW	Week 9	
HW	Week 12	
HW	Week 14	

#### **Students' Assessment:**

Students are assessed as follows:

Assessment Tool(s)**	Date	Weight (%)
Exams		24
Quizzes		10
Homework's		6
Lab		0
Final Exam		60
Total		

<sup>\*\*</sup> You can modify / add other tools relevant to the course.

#### **Course Outcome Assessment Plan:**

CLOs	Teaching/Learning Method(s)	Assessment Tool(s)	Threshold
Recognize the fundamentals of the theory of lubrication and journal bearings	Lectures and tutorials	E,H,Q	50% pass
Design of specific mechanical elements including: gears, gear trains, clutches, coupling, brakes, springs, ropes and chains drives	Lectures and tutorials	E,H,Q	50% pass
Recognize the fundamentals of the Rolling-Contact Bearings.	Lectures and tutorials	E,H,Q	50% pass
Design and evaluation of a machine component that is created to satisfy a specific need. Also, gain an appreciation for and become proficient in applying the final steps of the engineering design process.	Lectures and tutorials	E,H,Q	50% pass

#### **Teaching and Learning Resources:**

#### Text Book(s):

Mechanical Engineering Design By Shigley, 8th Edition, 2008.

#### **Recommended Readings:**

- 1. Shigley's Mechanical Engineering Design, 9th Edition, 2011.
- 2. Shigley's Mechanical Engineering Design, 10th Edition, 2015.
- 3. Shigley's Mechanical Engineering Design, 11th Edition, 2020.

#### Other Resources:

Machine Design By Khurmi, Fourteenth Edition, 2005.

#### Attendance policy:

Attendance is compulsory. A student missing 3% of the total allocated course hours will receive 1<sup>st</sup> warning notice and a student missing 7% will receive 2<sup>nd</sup> warning notice. A student missing 10% will be forced to withdraw and considered failed for the current academic year (in accordance with the university regulations).

#### Plagiarism/Cheating:

Students are expected to do their own work. You are allowed to work on assignments in teams only if specified by the instructor. In other words, students are encouraged to communicate about general principles of the course, but all assigned homework must be done on an individual basis. The instructor is available to provide any assistance that you may need. Cheating is considered a serious offense by the university. You should be aware of the severe penalty for cheating.

#### Notes:

All lecture notes will be posted in the google classroom. Daily homework will be due at the beginning of the next class after it is assigned unless otherwise noted in class. All homework assignments should be turned in before class begins. Work will not be accepted beyond the due date. Written work must be done independently and must accurately represent the work of the student. All exams and quizzes are to be completed independently.







**College of Engineering** 

**COURSE SYLLABUS** 

# **COURSE TITLE Engineering Mechanics (Static)**

Course Code: ME 1205

#### **COURSE SYLLABUS**

Course Title	Engineering Mechanics (Static)				
Course Code	ME 1205				
Credit Hours	( 2 2 1 0)				
Pre-requisite(s)	ME 1201 Calculus-I, ME 1202 Physics-I				
Co-requisite(s)					
Semester	Second	Year	2021-2020		
Instructors Name	Dr. Khaldoon F. Brethee				
Office Location	Room ME04– Mechanical Engineering Department.				
Tel. No.	07816664421				
Email	Khaldon77m@uoanbar.edu.iq				
Lecture Times	Sunday, Monday, 8:30-10:30				
Office Hours	Tuesday, Wednes	day: 10:30-12	:30		

#### **Course Definition**

This course produces an introduction to learn how to apply the principles of engineering to solve various applied mechanics problems. Concepts of mechanics will be applied in this course from previous courses you have taken in basic math and physics. The course addresses the modeling and analysis of static equilibrium problems with an emphasis on real world engineering applications and problem solving.

#### Course Description (as in the catalogue)

General Principles: Fundamental concepts, and units of measurement

**Force vectors**: Scalars and vectors, vector addition of forces, addition of a system of coplanar forces, Cartesian vectors, addition of Cartesian vectors, and Force vector

**Equilibrium of a Particle**: Condition for the equilibrium of a particle, the free-body diagram, coplanar force systems, and three-dimensional force systems.

**Force System Resultants**: Moment of a force (scalar formulation), moment of a force (vector

Formulation), moment of a force about a specified axis, and moment of a couple.

**Equilibrium of a Rigid Body**: Conditions for rigid-body equilibrium, support reactions.

**Structure Analysis:** Simple trusses, the method of joints, zero-force members, the method of sections, and frames and machines.

**Friction:** Characteristics of dry friction, problems involving dry friction, and frictional forces on flat belts.

**Center of Gravity and Centroid:** Center of Gravity, Center of Mass, and the Centroid of a Body

**Moments of Inertia:** Definition of moments of inertia for areas, and parallel-axis theorem for an area.

### **Course Learning Outcomes:**

By the end of successful completion of this course, the student will be able to:

- 1. To understand the principles of mechanics to determine resultant forces of a system in rectangular or nonrectangular coordinates
- 2. To construct free-body diagrams and identify their appropriate equilibrium equations in terms of reaction forces in a frame structure and the connection forces in trusses.
- 3. An ability to analyse systems that include frictional forces.
- 4. An ability to locate centroid of an area and calculate second moments of inertia.

**Alignment of Course Student Learning Outcomes to Program Student Learning Outcomes** 

CLOs		SOs (ABET) / NGOs (INAC)						
		1/i	2/ii	6/iii	3/iv	4/v	7/vi	5/vii
1. To understand the principles of mechanics to	Link	3						
determine resultant forces of a system in rectangular or nonrectangular coordinates	Assess	н,Q,Е						
2. To construct free-	Link	3						
body diagrams and identify their appropriate equilibrium equations in terms of reaction forces in a frame structure and the connection forces in	Assess	H,Q,E						

CLOs		SOs (ABET) / NGOs (INAC)					
trusses.							
3. An ability to	Link	1					
analyse systems that include frictional forces.	Assess	H,Q,E					
4. An ability to locate	Link	1					
centroid of an area and calculate second moments of inertia.	Assess	H,Q,E					

Assessment Key- E: Exam, H: Homework, Q: Quiz, P: Project, DP: Design Project, R: Research, T: Teamwork, PT: Practical Training, FW: Field Work, PR: Presentation, RE: Report, S: Survey, SE: Seminar, W: Workshop, C: Conference, O: Other

### **Weekly Distribution of Course Topics/Contents**

Week	Topic	Comments*	CLO
1.	Units, Force Systems & Resultant, Components of Force, Vectors	CH1	1
2.	Units, Force Systems & Resultant, Components of Force, Vectors	CH1	1
3.	Rectangular Components in Space	CH1	1
4.	Rectangular Components in Space	CH1	1
5.	Vector Products, Moment of forces, Rectangular Components of a Moment	CH2	1,2
6.	Rectangular Components of a Moment, Moment of a Couple, Couple Vectors	CH2	1,2
7.	Rectangular Components of a Moment, Moment of a Couple, Couple Vectors	CH2	1,2
8.	Rigid Bodies: Equivalent Systems: Resultants	СНЗ	2
9.	Rigid Bodies: Equivalent Systems: Resultants	CH3	2
10.	Analysis of Structure: Frames & Machines	CH4	2
11.	Analysis of Structure: Trusses	CH4	2
12.	Centroid and Centre of Area	CH5	4
13.	The 2nd Moment of Area	CH5	4
14.	Frictions: Dry Friction	CH6	3
15.	Frictions: Dry Friction	CH6	3
16.	Final Exam		

<sup>\*</sup> In the comments, you can add the relevant chapter or notes, etc.

# Scheduling of laboratory and other non-lecture sessions, including online sessions, as appropriate (if applicable)

Week	Topic	Comments	CLO
week	IODIC	Comments	CLO

# Information on out-of-class assignments with due dates for submission

Assignment/Activity	Due Date	Comments
HW	Week 3	
HW	Week 6	
HW	Week 8	
HW	Week 12	

#### **Students' Assessment:**

Students are assessed as follows:

Assessment Tool(s)**	Date	Weight (%)
Semester activities. These include quizzes, classroom interactions, attendance	Week-1-Week-15	15%
Homework	Week-3, 6, 8 &12	5%
Progressive Exams	Weeks-5, 9 &14	20%
Final Exam	Week-16	60%
Total		100%

<sup>\*\*</sup> You can modify / add other tools relevant to the course.

#### **Course Outcome Assessment Plan:**

CLOs	Teaching/Learning Method(s)	Assessment Tool(s)	Threshold
To understand the principles of mechanics to determine resultant forces of a system in rectangular or nonrectangular coordinates	Lectures and tutorials	E,H,Q	50% pass
To construct free-body diagrams and identify their appropriate equilibrium equations in terms of reaction forces in a frame structure and the connection forces in trusses.	Lectures and tutorials	E,H,Q	50% pass
An ability to analyse systems that include frictional forces.	Lectures and tutorials	E,H,Q	50% pass
An ability to locate centroid of an area and calculate second moments of inertia.	Lectures and tutorials	E,H,Q	50% pass

#### **Teaching and Learning Resources:**

#### Text Book(s):

Hibbeler, R. C., & Fan, S. C. (1995). Engineering mechanics: statics. SI edition. Prentice Hall.

#### **Recommended Readings:**

Higdon, A., Stiles, W. B., & Davis, A. W. Engineering mechanics. Statics and dynamics, 1968.

#### Other Resources:

#### **Attendance policy:**

Attendance is compulsory. A student missing 3% of the total allocated course hours will receive 1<sup>st</sup> warning notice and a student missing 7% will receive 2<sup>nd</sup> warning notice. A student missing 10% will be forced to withdraw and considered failed for the current academic year (in accordance with the university regulations).

#### Plagiarism/Cheating:

Students are expected to do their own work. You are allowed to work on assignments in teams only if specified by the instructor. In other words, students are encouraged to communicate about general principles of the course, but all assigned homework must be done on an individual basis. The instructor is available to provide any assistance that you may need. Cheating is considered a serious offense by the university. You should be aware of the severe penalty for cheating.

#### Notes:

All lecture notes will be posted in the google classroom. Daily homework will be due at the beginning of the next class after it is assigned unless otherwise noted in class. All homework assignments should be turned in before class begins. Work will not be accepted beyond the due date. Written work must be done independently and must accurately represent the work of the student. All exams and quizzes are to be completed independently.







College of Engineering

**COURSE SYLLABUS** 

# **COURSE TITLE**

# ENGINEERING NUMERICAL METHODS

Course Code **ME 3202** 

2<sup>nd</sup> Semester, 2021 / 2020

#### **COURSE SYLLABUS**

Course Title	Engineering NUMERICAL METHODS					
Course Code	ME 3202	ME 3202				
Credit Hours	3					
Pre-requisite(s)	ME1201 Calculus I, ME1202 Physics I, ME1205 Calculus II, ME1202 Physics II, ME2201 Calculus III, ME2202 Calculus IV.					
Co-requisite(s)						
Semester	2 <sup>nd</sup> Year 2021/2020					
Instructors Name	Dr. Ghalib R. Ibrahim					
Office Location	ME Building, Room No. 4					
Tel. No.	07830985755					
Email	ghalib.ibrahim@uoanbar.edu.iq					
Lecture Times	Monday, 08:30am-10:30am Tuesday, 10:30am-11:30am					
Office Hours	Monday, 10:30am	n-12.30am				

# **Course Description (as in the catalogue)**

The numerical methods course involves solving engineering problems drawn from all fields of engineering. The numerical methods include: error analysis, roots of nonlinear algebraic equations, solution of linear and transcendental simultaneous equations, matrix and vector manipulation, curve fitting and interpolation, numerical integration and differentiation, solution of ordinary and partial differential equations.

# **Course Objectives/Goals (optional)**

### **Course Learning Outcomes:**

By the end of successful completion of this course, the student will be able to:

1. To gain experience in error analysis.

- 2. Understanding the different numerical methods to solve systems of linear and nonlinear equations.
- 3. Understanding the different numerical methods for differentiation, integration, and solving a set of ordinary differential equations.
- 4. Understanding how numerical methods can be implemented in MATLAB software.

#### **Alignment of Course Student Learning Outcomes to Program Student Learning Outcomes**

CLOs		SOs (ABET) / NGOs (INAC)						
		1/i	2/ii	3/ <b>iv</b>	4/ <b>v</b>	5/vii	6/iii	<b>7/vi</b>
To gain experience in error analysis.	Link	4						
To gain emperionee in orror analysis:	Assess	H, Q, E						
Understanding the different	Link	4						
numerical methods to solve systems of linear and nonlinear equations.	Assess	H, Q, E						
Understanding the different	Link	5						
numerical methods for differentiation, integration, and solving a set of ordinary differential equations.	Assess	H, Q, E						
Understanding how numerical	Link	5						
methods can be implemented in MATLAB software	Assess	H, Q, E ,PT						

Assessment Key- E: Exam, H: Homework, Q: Quiz, P: Project, DP: Design Project, R: Research, T: Teamwork, PT: Practical Training, FW: Field Work, PR: Presentation, RE: Report, S: Survey, SE: Seminar, W: Workshop, C: Conference, O: Other

#### **Weekly Distribution of Course Topics/Contents**

Week	Topic	Comments*	Course CLO
1	Error Analysis		1
2	Error Analysis		1
3	Roots of equations		1
4	Roots of equations		2
5	Roots of equations		2
6	Solving system of linear equations		2
7	Solving system of linear equations	_	2

Week	Topic	Comments*	Course
			CLO
8	Integration and differentiation		3
9	Integration and differentiation		3
10	Integration and differentiation		3
11	Integration and differentiation		3
12	Ordinary differential equations		4
13	Ordinary differential equations		4
14	Ordinary differential equations		4
15	Ordinary differential equations		4
	Final Exam		

<sup>\*</sup> In the comments, you can add the relevant chapter or notes, etc.

# Scheduling of laboratory and other non-lecture sessions, including online sessions, as appropriate (if applicable)

Week	Topic	Comments	CLO

### Information on out-of-class assignments with due dates for submission

Assignment/Activity	Due Date	Comments
HW	Week 3	
HW	Week 6	
HW	Week 9	
HW	Week 12	

#### **Students' Assessment:**

Students are assessed as follows:

Assessment Tool(s)**	Date	Weight (%)
Exams		24
Quizzes		10
Homework		6
Lab		10
Final Exam		50
Total		

<sup>\*\*</sup> You can modify / add other tools relevant to the course.

#### **Course Outcome Assessment Plan:**

CLOs	Teaching/Learning Method(s)	Assessment Tool(s)	Threshold
To gain experience in error analysis.	Lectures and tutorials	E,H,Q	50% pass
Understanding the different numerical methods to solve systems of linear and nonlinear equations.	Lectures and tutorials	E,H,Q	50% pass
Understanding the different numerical methods for differentiation, integration, and solving a set of ordinary differential equations.	Lectures and tutorials	E,H,Q	50% pass
Understanding how numerical methods can be implemented in MATLAB software	Lectures and tutorials	E,H,Q	50% pass

# **Teaching and Learning Resources:**

# Text Book(s):

1. Numerical Methods for Engineers, S. C. Chapra and R. P Canale, McGraw-Hill, 6th edition 2010.

# **Recommended Readings:**

#### **Other Resources:**

#### Attendance policy:

Attendance is compulsory. A student missing 3% of the total allocated course hours will receive 1<sup>st</sup> warning notice and a student missing 7% will receive 2<sup>nd</sup> warning notice. A student missing 10% will be forced to withdraw and considered failed for the current academic year (in accordance with the university regulations).


#### Plagiarism/Cheating:

Students are expected to do their own work. You are allowed to work on assignments in teams only if specified by the instructor. In other words, students are encouraged to communicate about general principles of the course, but all assigned homework must be done on an individual basis. The instructor is available to provide any assistance that you may need. Cheating is considered a serious offense by the university. You should be aware of the severe penalty for cheating.

#### Notes:

All lecture notes will be posted in the google classroom. Daily homework will be due at the beginning of the next class after it is assigned unless otherwise noted in class. All homework assignments should be turned in before class begins. Work will not be accepted beyond the due date. Written work must be done independently and must accurately represent the work of the student. All exams and quizzes are to be completed independently.







College of Engineering

# **COURSE SYLLABUS**

**Course Title:** 

# **ENGLISH LANGUAGE II**

**Course Code: ME2101** 

#### **COURSE SYLLABUS**

Course Title	English Language II				
Course Code	ME 2101	ME 2101			
Credit Hours	(2-2-0-0)				
Pre-requisite(s)	English Language	e I ME 1101			
Co-requisite(s)					
Semester	2 Year 2021-2020				
Instructors Name	Dr. zinah Jumaah Ahmed				
Office Location	Room MECR 17– Mechanical Engineering Department.				
Tel. No.	07736526196				
Email	Zinah.j.ahmed@uoanbar.edu.iq				
Lecture Times	Thursday, 10:30-12:30				
Office Hours	Monday 8:30 AM-1 11:30 AM-1:30 PM		Wednesday 8:30 AM-9:30 AM and		

# **Course Description (as in the catalogue):**

This course is designed to enable academic writing course which provides an opportunity for the students to learn and practice the skills needed for handling topics related to the field of study.

The course emphasizes the development of academic writing skills as well as the ability to read and think critically. Students will learn to use the library and appropriate online resources to find and evaluate sources to inform, develop and support their ideas in term paper writing. They will also learn skills for reading analysis, such as comprehension and inference.

# **Course Learning Outcomes:**

By the end of successful completion of this course, the student will be able to:

1. Develop academic essay writing proficiency

- 2. Promote reading skills
- 3. Expand academic vocabulary through reading
- 4. Promote speaking ability through group discussions and debates

Alignment of Course Student Learning Outcomes to Program Student Learning Outcomes

CLOs		SOs (ABET) / NGOs (INAC)						
		1/i	2/ii	6/iii	3/iv	4/ <b>v</b>	7/vi	5/vii
Develop academic essay	Link				4			
writing proficiency	Assess				H, Q, RE			
Promote reading skills	Link				4			
	Assess				H, Q			
Expand academic vocabulary	Link				5			
through reading	Assess				H, Q, E			
Promote speaking ability through group discussions and	Link				5			
debates	Assess				H, Q, E			
	Link							
	Assess							
	Link							
	Assess							

Assessment Key- E: Exam, H: Homework, Q: Quiz, P: Project, DP: Design Project, R: Research, T: Teamwork, PT: Practical Training, FW: Field Work, PR: Presentation, RE: Report, S: Survey, SE: Seminar, W: Workshop, C: Conference, O: Other

# **Weekly Distribution of Course Topics/Contents**

Week	Topic	Comments*	CLO
1.	Unit 1: Getting to know you,		1, 2, 3, 4
2.	Unit 2: The way we live		1, 2, 3, 4
3.	Unit 3: It all went wrong		1, 2, 3, 4
4.	Unit 4: Let's go shopping,		1, 2, 3, 4
5.	Unit 5: What do you want to do?		1, 2, 3, 4
6.	Unit 6: Tell me! What's it like		1, 2, 3, 4
7.	Unit 7: Fame		1, 2, 3, 4
8.	Unit 8: Do's and don'ts		1, 2, 3, 4
9.	Unit 9: Going places		1, 2, 3, 4
10.	Unit 10: Scared to death		1, 2, 3, 4
11.	Unit 11: Things that changed the world		1, 2, 3, 4
12.	Unit 12: Dreams and reality		1, 2, 3, 4
13.	Unit 13: Earning a living,		1, 2, 3, 4
14.	Unit 14: Family ties		1, 2, 3, 4
15.			1, 2, 3, 4
16.	Final Exam		

<sup>\*</sup> In the comments, you can add the relevant chapter or notes, etc.

# Scheduling of laboratory and other non-lecture sessions, including online sessions, as appropriate (if applicable)

Week	Topic	Comments

# Information on out-of-class assignments with due dates for submission

Assignment/Activity	Due Date	Comments
HW	Week 4	
HW	Week 7	
RE	Week 8	
HW	Week 9	

HW Week 12	
------------	--

#### **Students' Assessment:**

Students are assessed as follows:

Assessment Tool(s)**	Date	Weight (%)
Exams		24
Quizzes		10
Homework's		4
Report		2
Final Exam		60
Total		100

<sup>\*\*</sup> You can modify / add other tools relevant to the course.

#### **Course Outcome Assessment Plan:**

Course SLOs	Teaching/Learning Method(s)	Assessment Tool(s)	Performance Indicators
Develop academic essay writing proficiency	Lectures and tutorials	Н, Q, Е	50% pass
Promote reading skills	Lectures and tutorials	H, Q	50% pass
Expand academic vocabulary through reading	Lectures and tutorials	H, Q, RE	50% pass
Promote speaking ability through group discussions and debates	Lectures and tutorials	Н, Q, Е	50% pass

# **Teaching and Learning Resources:**

#### Text Book(s):

• Soars, John and Liz, (2011), New Headway Plus, Special Edition, (Pre-Intermediate Level, Oxford University Press

# Attendance policy:

Attendance is compulsory. A student missing 3% of the total allocated course hours will receive 1<sup>st</sup> warning notice and a student missing 7% will receive 2<sup>nd</sup> warning notice. A student missing 10% will be forced to withdraw and considered failed for the current academic year (in accordance with the university regulations).


# Plagiarism/Cheating:

Students are expected to do their own work. You are allowed to work on assignments in teams only if specified by the instructor. In other words, students are encouraged to communicate about general principles of the course, but all assigned homework must be done on an individual basis. The instructor is available to provide any assistance that you may need. Cheating is considered a serious offense by the university. You should be aware of the severe penalty for cheating.

#### Notes:

All lecture notes will be posted in the google classroom. Daily homework will be due at the beginning of the next class after it is assigned unless otherwise noted in class. All homework assignments should be turned in before class begins. Work will not be accepted beyond the due date. Written work must be done independently and must accurately represent the work of the student. All exams and quizzes are to be completed independently.







College of Engineering

# **COURSE SYLLABUS**

# Ethics and Leadership skills ME 3102

2nd Semester, 2021 / 2020

#### **COURSE SYLLABUS**

Course Title	Ethics and Leaders	Ethics and Leadership skills				
Course Code	ME 3102					
Credit Hours	(2-2-0-0)					
Pre-requisite(s)	None					
Co-requisite(s)						
Semester	2 Year 2020					
Instructors Name	Dr. sattar abed mutlag					
Office Location	Department of mechanical engineering .ME-01					
Tel. No.	07812818819					
Email	Satmutt1961@yahoo.com					
Lecture Times	Thursday 8:30 to	Thursday 8:30 to 10:30				
Office Hours	Monday 8:30 to 1	1				

# **Course Description (as in the catalogue):**

This course is designed to give the student the required skills in Administration and leadership that he needs in his career life.

# **Course Objectives/Goals (optional):**

The goals of this course are to enable students to:

- 1-Develop an awareness of ethical challenges in your everyday lives and work.
- 2-Develop an awareness of ethical leadership/decision-making through research, interviews, observations in the real world, reading the text, and planning a symposium as a team.

# **Course Learning Outcomes:**

By the end of successful completion of this course, the student will be able to:

- 1. To Learning Required Skills for Communications and Administration
- 2.To understanding of required of Ethics and Leadership skills
- 3. To Dealing with working by Ethics of markets and Commerce

Alignment of Course Student Learning Outcomes to Program Student Learning Outcomes

CLOs		SOs (ABET) / NGOs (INAC)						
		1/i	2/ii	6/iii	3/iv	4/ <b>v</b>	7/vi	5/vii
1- To Learning Required	Link					4	1	2
Skills for Communications and Administration	Assess					E,H,Q	H,Q	H,Q
2- To understanding of required of Ethics and Leadership skills	Link					5	2	3
	Assess					E,H,Q	E,H,Q	E,H,Q
3- To Dealing with working	Link					4	1	2
by Ethics of markets and Commerce	Assess					E,H,Q	H,Q	E,H,Q
	Link							_
	Assess							

Assessment Key- E: Exam, H: Homework, Q: Quiz, P: Project, DP: Design Project, R: Research, T: Teamwork, PT: Practical Training, FW: Field Work, PR: Presentation, RE: Report, S: Survey, SE: Seminar, W: Workshop, C: Conference, O: Other

# **Weekly Distribution of Course Topics/Contents**

Week	Topic	Comments*	Course SLO
1.	Introduction to Leadership ,skills , and Characteristics		1
2.	Communication Skills		1
3.	Self-Administration		2
4.	Leadership of Life.		1.2
5.	Administration Skills		3
6.	Leadership Skills.		1
7.	Exam		2
8.	Introduction to Thinking Skills		3
9.	Thinking and Smart Skills.		2,1
10.	Education Development		2
11.	Skills of Working Market .		2,3
12.	Skills of Working Commerce		2
13.	Marketing of Searches, Services and Ideas.		2,1
14.	Making of Leaders		3
15.	Leaders of Changing		3
16.	Final Exam		1,2,3

<sup>\*</sup> In the comments, you can add the relevant chapter or notes, etc.

# Scheduling of laboratory and other non-lecture sessions, including online sessions, as appropriate (if applicable)

Week	Торіс	Comments

# Information on out-of-class assignments with due dates for submission

Assignment/Activity	Due Date	Comments

# **Students' Assessment:**

Students are assessed as follows:

Assessment Tool(s)**	Date	Weight (%)
Exams		24
Quizzes		10
Homework's		4
Report		2
Final Exam		60
Total		100

<sup>\*\*</sup> You can modify / add other tools relevant to the course.

#### **Course Outcome Assessment Plan:**

Course SLOs	Teaching/Learning Method(s)	Assessment Tool(s)	Performance Indicators
Learning Required Skills for Communications and Administration.	Lectures and tutorials	Н, Q, Е	50% pass
2.understanding of required Skills for Leadership.	Lectures and tutorials	H, Q, E	50% pass
2.understanding of required of Ethics and Leadership skills.	Lectures and tutorials	H, Q, E	50% pass

# **Teaching and Learning Resources:**

By Topics

Text Book(s):

Recommended Readings:		
Other Resources:		
Attendance policy:		

Attendance is compulsory. A student missing 3% of the total allocated course hours will receive 1<sup>st</sup> warning notice and a student missing 7% will receive 2<sup>nd</sup> warning notice. A student missing 10% will be forced to withdraw and considered failed for the current academic year (in accordance with the university regulations).

# Plagiarism/Cheating:

Students are expected to do their own work. You are allowed to work on assignments in teams only if specified by the instructor. In other words, students are encouraged to communicate about general principles of the course, but all assigned homework must be done on an individual basis. The instructor is available to provide any assistance that you may need. Cheating is considered a serious offense by the university. You should be aware of the severe penalty for cheating.

Notes:







College of Engineering

**COURSE SYLLABUS** 

# **COURSE TITLE**

Finite Element Method Course Code: ME 4303E

2<sup>st</sup> Semester, 2021 / 2020

# **COURSE SYLLABUS**

Course Title	Finite Element Method				
Course Code	ME 4303E	ME 4303E			
Credit Hours	2				
Pre-requisite(s)	ME 2306 - Strength of materials-II, ME 3307 - Heat Transfer-II, ME2305 - Fluid Mechanics-II				
Co-requisite(s)					
Semester	2	2 Year 2021/ <b>2020</b>			
Instructors Name	Hamad M. Hasan, PhD				
Office Location					
Tel. No.	07735943588				
Email	Hamad.m.hasan@uoanbar.edu.iq				
Lecture Times	10:30 AM-12:30 AM, S and T				
Office Hours	8:30 AM-10:00 AM	1 and 12:30 PM	M-1:30 PM, S and T		

# **Course Description (as in the catalogue):**

Introduce the basic fundamentals of the finite element methods. Beginning with simple one-dimensional problem, continuing to two- and three-dimensional elements, and ending with some applications in heat transfer, solid mechanics and fluid mechanics. Covers modeling, mathematical formulation, and computer implementation.

# **Course Objectives/Goals (optional):**

The goals of this course are to enable students to:

- 1. The students should understand the mathematical and physical principles underlying the FEA.
- 2. To provide students with basic skills of FEA programming using Matlab.
- 3. The formulation of finite element methods for linear static analysis of solids and structures.

# **Course Learning Outcomes:**

- 1. Understand the basic finite element formulation techniques.
- 2. Be able to derive equations in finite element methods for 1D and 2D problems.
- 3. Be able to formulate and solve basic problems in heat transfer, solid mechanics and fluid mechanics.
- 4. Be able to write computer program based on finite element methods.

#### Alignment of Course Student Learning Outcomes to Program Student Learning Outcomes

CLOs		SOs (ABET) / NGOs (INAC)						
		1/i	2/ii	6/iii	3/iv	4/ <b>v</b>	7/ <b>v</b> i	5/vii
Understand the basic finite element formulation	Link	5	4					
techniques	Assess	E,H,Q	E,H,Q					
Be able to derive equations	Link	5	4					
in finite element methods for 1D and 2D problems	Assess	E,H,Q	E,H,Q					
Be able to formulate and	Link	4	2					
solve basic problems in heat transfer, solid mechanics and fluid mechanics	Assess	E,H,Q	E,H,Q					
Be able to write computer	Link	4	2					
program based on finite element methods	Assess	E,H,Q	E,H,Q					

Assessment Key- E: Exam, H: Homework, Q: Quiz, P: Project, DP: Design Project, R: Research, T: Teamwork, PT: Practical Training, FW: Field Work, PR: Presentation, RE: Report, S: Survey, SE: Seminar, W: Workshop, C: Conference, O: Other

# **Weekly Distribution of Course Topics/Contents**

Week	Topic	Comments*	CLO
1.	Introduction		1
2.	Bar Element		1
3.	Beam Element		1
4.	Linear static analysis		1
5.	Two-Dimensional Analysis		1
6.	Finite element for two-dimensional problems		1
7.	Development of Truss Equations		1
8.	Development of Frame and Grid Equations		2
9.	Development of the Plane Stress and Plane Strain Stiffness Equations		2
10.	Isoperimetric Formulation		3
11.	Numerical Quadrature, Three-Dimensional Stress Analysis		3
12.	Finite Element Modeling and Solution Techniques		3
13.	Plate Elements		4
14.	Solid Elements for 3-D Elements		4
15.	Thermal Analysis		4
16.	Final Exam		

<sup>\*</sup> In the comments, you can add the relevant chapter or notes, etc.

# Scheduling of laboratory and other non-lecture sessions, including online sessions, as appropriate (if applicable)

Week	Topic	Comments	CLO

# Information on out-of-class assignments with due dates for submission

Assignment/Activity	Due Date	Comments
HW	Week 4	
HW	Week 7	
HW	Week 9	
HW	Week 12	
HW	Week 14	

#### Students' Assessment:

Students are assessed as follows:

Assessment Tool(s)**	Date	Weight (%)
Exams		24
Quizzes		10
Homework's + Attendance		6
Lab		0
Final Exam		60
Total		

<sup>\*\*</sup> You can modify / add other tools relevant to the course.

#### **Course Outcome Assessment Plan:**

CLOs	Teaching/Learning Method(s)	Assessment Tool(s)	Threshold
Understand the basic finite element formulation techniques.	Lectures and tutorials	E,H,Q	50% pass
Be able to derive equations in finite element methods for 1D and 2D problems.	Lectures and tutorials	E,H,Q	50% pass
Be able to formulate and solve basic problems in heat transfer, solid mechanics and fluid mechanics	Lectures and tutorials	E,H,Q	50% pass
Be able to write computer program based on finite element methods	Lectures and tutorials	E,H,Q	50% pass

# **Teaching and Learning Resources:**

#### Text Book(s):

Olek C Zienkiewicz, Robert L Taylor, J.Z. Zhu, *The Finite Element Method: Its Basis and Fundamentals*, Sixth Edition, Butterworth-Heinemann 2005

# **Recommended Readings:**

#### **Other Resources:**

#### Attendance policy:

Attendance is compulsory. A student missing 3% of the total allocated course hours will receive  $1^{\text{st}}$  warning notice and a student missing 7% will receive  $2^{\text{nd}}$  warning notice. A student missing 10% will be forced to withdraw and considered failed for the current academic year (in accordance with the university regulations).

#### Plagiarism/Cheating:

Students are expected to do their own work. You are allowed to work on assignments in teams only if specified by the instructor. In other words, students are encouraged to communicate about general principles of the course, but all assigned homework must be done on an individual basis. The instructor is available to provide any assistance that you may need. Cheating is considered a serious offense by the university. You should be aware of the severe penalty for cheating.

#### Notes:

All lecture notes will be posted in the google classroom. Daily homework will be due at the beginning of the next class after it is assigned unless otherwise noted in class. All homework assignments should be turned in before class begins. Work will not be accepted beyond the due date. Written work must be done independently and must accurately represent the work of the student. All exams and quizzes are to be completed independently.







College of Engineering

**COURSE SYLLABUS** 

# **COURSE TITLE**

Fluid Mechanics II Course Code: ME 2305

2<sup>nd</sup> Semester, 2021 / 2020

#### **COURSE SYLLABUS**

Course Title	Fluid Mechanics II				
Course Code	ME 2305	ME 2305			
Credit Hours	3				
Pre-requisite(s)	ME1201 ME 1205.	, ME 1202, ME	E 1301, ME 2301		
Co-requisite(s)					
Semester	2	Year	2021/ <b>2020</b>		
Instructors Name	Professor Waleed M. Abed, PhD				
Office Location	Mechanical Engineering Department/ Ground floor, Room No.1				
Tel. No.	07832656477				
Email	waleed_eng76@uoanbar.edu.iq				
Lecture Times	Sunday's, 8:30 am-10:30 am, and 12:30 pm-2:30 pm Monday's, 8:30 am-9:30 am, and 9:30 am-10.30 am, and Lab 10:30 am-2.30 pm				
Office Hours	Sunday's, 10:30 am-12:3 Tuesday's, 8:30 am-2:3				

#### **Course Description (as in the catalogue):**

This course covers basic criteria of the concept of a fluid, the fluid as a Continuum, Dimensions and Units. Dimensional analysis: dimensions, dimensional homogeneity, methods of dimensional analysis-Buckingham Pi theorem. Reynolds number regimes, Laminar and turbulent flow characteristics, laminar flow through circular and non-circular pipes, pipe flow friction factor (Darcy-Weisbach equation). Flow in Noncircular Ducts, Minor Losses in Pipe Systems, Multiple-Pipe Systems. Minor Losses, Piping Networks and Pump Selection, Piping Systems with Pumps and Turbines. Flow Rate and Velocity Measurement, Pitot and Pitot-Static Probes, Obstruction Flowmeters: Orifice, Venturi, and Nozzle Meters. Drag and Lift, Friction and Pressure Drag, Reducing Drag by Streamlining, Flow Separation. Drag Coefficients of Vehicles, Superposition, Parallel Flow over Flat Plates, Friction

Coefficient, Flow over Cylinders and Spheres, Effect of Surface Roughness, Lift. Introduction and Classification, the Centrifugal Pump, Pump Performance Curves and Similarity Rule, Mixed- and Axial-Flow Pumps: The Specific Speed, Matching Pumps to System Characteristics, Turbines.

#### **Course Objectives/Goals (optional):**

The goals of this course are to enable students to:

- Perform and understand the viscous laminar and turbulent flow through pipes and ducts.
- 2) To understand major (friction) and minor losses of flow in piping system.
- 3) Match pump and turbine characteristics and system characteristics to determine the duty point.
- 4) To understand of flow rate and velocity measurements.
- 5) Select the type of pump or turbine on the basis of specific speed.

#### **Course Learning Outcomes:**

By the end of successful completion of this course, the student will be able to:

- 1. Perform and understand the viscous turbulent flow through pipes and ducts.
- 2. Employ Bernoulli's equation for real flow and deduce expressions for orifice meter and Venturi meter, and Pitot tube (flow rate and velocity measurements).
- 3. Characterize and analyze the pipe losses due to friction and minor losses in pipe systems as well as multiple-pipe systems.
- 4. Evaluate drag and lift force for a given set of dimension and variables.
- 5. Introduce and classify the centrifugal pump and pump performance curve.

# **Alignment of Course Student Learning Outcomes to Program Student Learning Outcomes**

CLOs		SOs (ABET) / NGOs (INAC)						
		1/i	2/ii	6/iii	3/iv	4/ <b>v</b>	7/vi	5/vii
Perform and understand the viscous laminar and turbulent	Link	5		0				
flow through pipes and ducts.	Assess	E,H,Q						
Employ Bernoulli's equation for real flow and deduce	Link	5		4				
expressions for orifice meter and Venturi meter, and Pitot tube (flow rate and velocity measurements).	Assess	E,H		RE				
Characterize and analyze the pipe losses due to friction and	Link	4		4				
minor losses in pipe systems as well as multiple-pipe systems.	Assess	E,H,Q		RE				
Evaluate drag and lift force for a given set of dimension and	Link	4		0				
variables.	Assess	E,H,Q						
Introduce and classify the centrifugal pump and pump	Link	4		4				
performance curve.	Assess	E,H		RE				

Assessment Key- E: Exam, H: Homework, Q: Quiz, P: Project, DP: Design Project, R: Research, T: Teamwork, PT: Practical Training, FW: Field Work, PR: Presentation, RE: Report, S: Survey, SE: Seminar, W: Workshop, C: Conference, O: Other

# **Weekly Distribution of Course Topics/Contents**

Week	Topic	Comments*	CLO
1.	The concepts of dimensional analysis and similarity	Ch 1	1
2.	The Theorems of dimensional analysis and similarity	Ch 1	1
3.	Physical Modeling (Geometric, Kinematic and Dynamic Similarities)	Ch 1	1
4.	Laminar flow in pipes	Ch 2	2
5.	Turbulent flow in pipes	Ch 2	2
6.	The Moody chart	Ch 2	2
7.	Types of fluid flow problems	Ch 2	2
8.	Piping Networks with Pumps and Turbines	Ch 3	3
9.	The efficiency of the pump–motor combination	Ch 3	3
10.	Flow rate and velocity measurements	Ch 3	3
11.	Obstruction flowmeters: Orifice, Venturi, and Nozzle meters	Ch 3	3
12.	Flow over bodies: drag and lift	Ch 4	4

Week	Topic	Comments*	CLO
13.	Drag and lift coefficients of common geometries	Ch 4	4
14.	Turbomachinery-Pumps	Ch 5	5
15.	Pump Performance Curves and Matching a Pump to a Piping System	Ch 5	5
16.	Final Exam		

<sup>\*</sup> In the comments, you can add the relevant chapter or notes, etc.

# Scheduling of laboratory and other non-lecture sessions, including online sessions, as appropriate (if applicable)

Week	Topic	Comments	CLO
1, 2, 3, 4	Flow through Venturi Meter	Four groups	2
5, 6, 7, 8	Major losses (frictional energy losses) in pipes	Four groups	3
9, 10, 11, 12	Minor losses in pipe fittings	Four groups	4

# Information on out-of-class assignments with due dates for submission

Assignment/Activity	Due Date	Comments
HW	Week 3	
HW	Week 6	
HW	Week 9	
HW	Week 11	
HW	Week 13	

#### **Students' Assessment:**

Students are assessed as follows:

Assessment Tool(s)**	Date	Weight (%)
Exams		24
Quizzes		10
Homework's		6
Lab		10
Final Exam		50
Total		

<sup>\*\*</sup> You can modify / add other tools relevant to the course.

#### **Course Outcome Assessment Plan:**

CLOs	Teaching/Learning Method(s)	Assessment Tool(s)	Threshold
Perform and understand the viscous laminar and turbulent flow through pipes and ducts.	Lectures and tutorials	E,H,Q	50% pass
Employ Bernoulli's equation for real flow and deduce expressions for orifice meter and Venturi meter, and Pitot tube (flow rate and velocity measurements).	Lectures and tutorials	E,H	50% pass
Characterize and analyze the pipe losses due to friction and minor losses in pipe systems as well as multiple-pipe systems.	Lectures and tutorials	E,H,Q	50% pass
Evaluate drag and lift force for a given set of dimension and variables.	Lectures and tutorials	E,H,Q	50% pass
Introduce and classify the centrifugal pump and pump performance curve.	Lectures and tutorials	E,H	50% pass

#### **Teaching and Learning Resources:**

#### Text Book(s):

Frank M. White, "Fluid Mechanics", WCB McGraw-Hill series in mechanical engineering, Fourth Edition, 2012.

#### **Recommended Readings:**

#### **Other Resources:**

Yunus A. Çengel and John M. Cimbala, "*Fluid Mechanics: Fundamentals and Applications*", McGraw-Hill series in mechanical engineering, 1<sup>st</sup> Edition, 2006.

Bruce R. Munson, Donald F. Young, Theodore H. Okiishi, and Wade W.Huebsch, "Fundamentals of Fluid Mechanics", John Wiley & Sons, 6<sup>th</sup> Edition, 2009.

Victor L. Streeter, E. Benjamin Wylie, Keith W. Bedford, "Fluid Mechanics", McGraw-Hill, 9th Edition, 2002.

#### **Attendance policy:**

Attendance is compulsory. A student missing 3% of the total allocated course hours will receive 1<sup>st</sup> warning notice and a student missing 7% will receive 2<sup>nd</sup> warning notice. A student missing 10% will be forced to withdraw and considered failed for the current academic year (in accordance with the university regulations).

#### Plagiarism/Cheating:

Students are expected to do their own work. You are allowed to work on assignments in teams only if specified by the instructor. In other words, students are encouraged to communicate about general principles of the course, but all assigned homework must be done on an individual basis. The instructor is available to provide any assistance that you may

need. Cheating is considered a serious offense by the university. You should be aware of the severe penalty for cheating.

#### **Notes:**

All lecture notes will be posted in the google classroom. Daily homework will be due at the beginning of the next class after it is assigned unless otherwise noted in class. All homework assignments should be turned in before class begins. Work will not be accepted beyond the due date. Written work must be done independently and must accurately represent the work of the student. All exams and quizzes are to be completed independently.







College of Engineering

**COURSE SYLLABUS** 

# **COURSE TITLE**

Heat Transfer II
Course Code: ME 3307

2<sup>nd</sup> Semester, 2021 / 2020

#### **COURSE SYLLABUS**

Course Title	Heat Transfer II	Heat Transfer II				
Course Code	ME 3307					
Credit Hours	3					
Pre-requisite(s)	Numerical Engineering Methods, Fluid Mechanics II, Thermodynamics II, Calculus IV, Heat Transfer I.					
Co-requisite(s)						
Semester	2 Year 2021/ <b>2020</b>					
Instructors Name	Hamdi E. Ahmed, PhD					
Office Location	Ground floor					
Tel. No.	07825242246					
Email	hamdi.ahmed@uoanbar.edu.iq					
Lecture Times	Sunday:10:30 - 12:30, Monday: 11:30-12:30					
Office Hours	Sunday: 8:30 AM-1	0:30 AM, Tues	sday: 8:30 -10:30			

# Course Description (as in the catalogue):

Heat Transfer/ II is a required module for mechanical engineering students. Convection heat transfer is studied in both internal and external geometries under laminar and turbulent flow regimes. Free convection is also considered where heat transfer is due to flow induced by fluid buoyancy. Heat Exchangers Types and the effective NTU relations are studied as well as Boiling and Condensation empirical correlations.

# **Course Objectives/Goals (optional):**

- 1. Basic heat transfer mechanisms (Convection).
- 2. Laminar and turbulent flow regimes through internal and external geometries.
- 3. Heat Exchangers.

4. Boiling and Condensation heat transfer.

# **Course Learning Outcomes:**

By the end of successful completion of this course, the student will be able to:

- 1. To understand the free and forced convection heat Transfer Mechanisms.
- 2. To recognize the internal and external convection heat transfer.
- 3. To distinguish the laminar and turbulent convection heat transfer of internal and external flows.
- 4. To Illustrate convection heat transfer from fins.
- 5. To Solve the combined free and forced (Mixed) convection heat transfer.

Alignment of Course Student Learning Outcomes to Program Student Learning Outcomes

Angiment of course stude		5		- 38-3-			<u> </u>	
CLOs		SOs (ABET) / NGOs (INAC)						
2203		1/i	2/ii	6/iii	3/iv	4/ <b>v</b>	7/vi	5/vii
To understand the free and forced convection heat Transfer	Link	1						
Mechanisms.	Assess	Q						
To recognize the internal and external convection heat	Link	3	2	1				
transfer.	Assess	Q,E	Н	RE				
To distinguish the laminar and turbulent convection heat	Link	3		1				
transfer of internal and external flows.	Assess	H,Q,E		RE				
To Illustrate convection heat transfer from fins.	Link	3	2	1				
transfer from this.	Assess	H,E	Q	RE				
To Solve the combined free and forced (Mixed) convection heat				1				
transfer.				RE				

Assessment Key- E: Exam, H: Homework, Q: Quiz, P: Project, DP: Design Project, R: Research, T: Teamwork, PT: Practical Training, FW: Field Work, PR: Presentation, RE: Report, S: Survey, SE: Seminar, W: Workshop, C: Conference, O: Other

# **Weekly Distribution of Course Topics/Contents**

Week	Topic	Comments*	CLO
1.	Physical Mechanism of Convection	Ch 1	1, 5
2.	Classification of Fluid Flows	Ch 1	1, 5
3.	Thermal Boundary Layer	Ch 1	1, 5
4.	Hydraulic boundary layer	Ch 1	1
5.	External Forced Convection	Ch 2	1
6.	Parallel Flow over Flat Plates	Ch 2	1
7.	Flow across Cylinders and Spheres	Ch 2	2
8.	Flow across Tube Banks	Ch 2	2
9.	Internal Forced Convection	Ch 3	3
10.	Laminar Flow in Tubes	Ch 3	3
11.	The Entrance Region	Ch 3	4
12.	Turbulent Flow in Tubes	Ch 3	4
13.	Natural Convection from Finned Surfaces	Ch 4	4
14.	Natural Convection inside Enclosures	Ch 4	4
15.	Combined Natural and Forced Convection	Ch 4	4
16.	Final Exam		

<sup>\*</sup> In the comments, you can add the relevant chapter or notes, etc.

# Scheduling of laboratory and other non-lecture sessions, including online sessions, as appropriate (if applicable)

Week	Topic	Comments	CLO
2	Natural Convection Heat Transfer.		1
5	Forced Convection Heat Transfer		1
7	Double Pipe Heat Exchangers (effect of inlet fluid temperature).		5
10	Double Pipe Heat Exchangers (effect of cold fluid mass flowrate).		2, 3
13	Double Pipe Heat Exchangers (effect of cold fluid flow direction).		4

# Information on out-of-class assignments with due dates for submission

Assignment/Activity	Due Date	Comments
Н	Week 6	By google classroom
Н	Week 13	By google classroom

#### **Students' Assessment:**

Students are assessed as follows:

Assessment Tool(s)**	Date	Weight (%)
Н	Week 6, 13	6
Q	Week 5, 12	10
E	Week 9, 15	24
Lab (RE)	Week 1–15	10
Final Exam		50
Total		

<sup>\*\*</sup> You can modify / add other tools relevant to the course.

#### **Course Outcome Assessment Plan:**

CLOs	Teaching/Learning Method(s)	Assessment Tool(s)	Threshold
To understand the free and forced convection heat Transfer Mechanisms.	Lectures and tutorials	Н	50% pass
To recognize the internal and external convection heat transfer.	Lectures and tutorials	H, Q, E	50% pass
To distinguish the laminar and turbulent convection heat transfer of internal and external flows.	Lectures and tutorials	H, Q, E	50% pass
To Illustrate convection heat transfer from fins.	Lectures and tutorials	H, Q, E	50% pass
To Solve the combined free and forced (Mixed) convection heat transfer.	Lectures and tutorials	H, Q, E	50% pass

# **Teaching and Learning Resources:**

# Text Book(s):

1. Yunus A. Cengel, "Heat Transfer, A Practical Approach", 2nd Edition, 2012.

# **Recommended Readings:**

1. J. P. Holman, "Heat Transfer", 9th Edition, 2013.

2. F. P. Incropera & D. P. Dewitt, "Fundamentals of Heat and Mass Transfer", 2011.

#### Other Resources:

#### **Attendance policy:**

Attendance is compulsory. A student missing 3% of the total allocated course hours will receive 1<sup>st</sup> warning notice and a student missing 7% will receive 2<sup>nd</sup> warning notice. A student missing 10% will be forced to withdraw and considered failed for the current academic year (in accordance with the university regulations).

#### Plagiarism/Cheating:

Students are expected to do their own work. You are allowed to work on assignments in teams only if specified by the instructor. In other words, students are encouraged to communicate about general principles of the course, but all assigned homework must be done on an individual basis. The instructor is available to provide any assistance that you may need. Cheating is considered a serious offense by the university. You should be aware of the severe penalty for cheating.

#### Notes:

All lecture notes will be posted in the google classroom. Daily homework will be due at the beginning of the next class after it is assigned unless otherwise noted in class. All homework assignments should be turned in before class begins. Work will not be accepted beyond the due date. Written work must be done independently and must accurately represent the work of the student. All exams and quizzes are to be completed independently.







College of Engineering

**COURSE SYLLABUS** 

# REFRIGERATION

**Course Code:ME4307** 

2nd (Fall) Semester, 2021/ 2020

#### **COURSE SYLLABUS**

Course Title	Refrigeration						
Course Code	ME 4307	ME 4307					
Credit Hours	3						
Pre-requisite(s)	ME 2307 Thermo	ME 2307 Thermodynamics-II, ME 3307 Heat Transfer-II					
Co-requisite(s)	-						
Semester	2 (Fall)	Year	2021- <b>2020</b>				
Instructors Name	Obaid Talak Fadhil, PhD						
Office Location	Mech. Eng. Building, Room No.ME009						
Tel. No.	+964790 459 3257						
Email	obaid.fadhil@uoanbar.edu.iq						
Lecture Times	Monday's, 8:30 am	Monday's, 8:30 am -10:30 am Wednsday's,10:30 am -11:30 am					
Office Hours	Sunday's,8:30 am –	1:00 pm T	uesday's, 8:30 am – 12:30 am				

#### Course Description (as in the catalogue):

History of refrigeration, applications of refrigeration, current status & future trends, units, thermodynamics, heat transfer, fluid mechanics, vapour compression cycle, refrigerator & heat pump, ideal vapour compression refrigeration cycle, practical vapour compression cycle, multi pressure vapour compression cycles, classification of refrigerants, desirable properties of refrigerants, common refrigerants, simple vapour absorption cycle, practical absorption systems, properties of refrigerants & absorbents, absorption cycle analysis, Bell-Coleman or reversed Brayton cycle, application of aircraft refrigeration, simple air cooling system, Boot-Strap air cooling system, regenerative air cooling system, thermoelectric refrigeration, vortex tube refrigeration, steam jet water vapour refrigerating system

#### **Course Objectives/Goals (optional):**

The Objectives of this course are to enable students to:

- 1. Understand the parts of the vapour compression cycle, and how to analyze and solve the relevant exercises.
- 2. Have knowledge of the refrigerants, and the most important properties which must be available in them.
- 3. Familiarize the students on how the vapour absorption cycles operate, as well as the procedure to analyze and solve the relevant exercises.
- 4. Identify the types of air refrigeration cycles, and how to analyze and solve the relevant exercises.
- 5. Have knowledge of the thermoelectric, vortex tube, and steam jet water vapour refrigeration systems.

#### **Course Learning Outcomes:**

By the end of successful completion of this course, the student will be able to:

- 1. Analysis the performance of the vapour compression cycles and understand the most important properties which must be available in the refrigerants.
- 2. Estimate the performance parameters of the lithium bromide-water absorption refrigeration cycles for a certain cooling load.
- 3. Apply the laws of thermodynamics on the air refrigeration cycles.
- 4. Explain the components and the principle of work of the thermoelectric, vortex tube, and steam jet water vapour refrigeration systems.

#### Alignment of Course Student Learning Outcomes to Program Student Learning Outcomes

CLOs		SOs (ABET) / NGOs (INAC)						
		1/i	2/ii	6/iii	3/iv	4/v	<b>7/v</b> i	5/vii
1 Analysis the performance of the	Link		4	1				
vapour compression cycles and understand the most important properties which must be available in the refrigerants.	Assess		н, Q, E	RE				
2. Estimate the performance	Link		3					
parameters of the lithium bromide- water absorption refrigeration cycles for a certain cooling	Assess		Н, Q, Е					

CLOs		SOs (	ABET) ,	/ NGOs	(INA	AC)	
load.applications.							
3. Apply the laws of	Link	3					
thermodynamics on the air refrigeration cycles.	Assess	H,Q,E					
<b>4.</b> Explain the components and the	Link	2	2				
principle of work of the thermoelectric, vortex tube, and steam jet water vapour refrigeration systems.	Assess	Q,E	Q,E,RE				

Assessment Key- E: Exam, H: Homework, Q: Quiz, P: Project, DP: Design Project, R: Research, T: Teamwork, PT: Practical Training, FW: Field Work, PR: Presentation, RE: Report, S: Survey, SE: Seminar, W: Workshop, C: Conference, O: Other

# **Weekly Distribution of Course Topics/Contents**

Week	Topic	Comments*	Course CLO
1.	History of Refrigeration, Application of Refrigeration,	Ch1+Ch2	1
	Review of Basic Principles		
2.	Vapour compression Cycles, Basic Cycle Theory, Ideal	Ch3	1
	Vapour Compression Refrigeration Cycle		
3.	Practical Vapour Compression Refrigeration Cycle,	Ch3	1
	Vapour Compression Cycle Calculation		
4.	Multi-pressure Vapour Compression Cycles, Multistage	Ch3	1
	vapour Compression Cycles		
5.	Multi-evaporator Systems, Heat Pumps	Ch3	1
6.	Refrigerants, Classification, Desirable Properties of	Ch4	1
	Refrigerants, Common Refrigerants		
7.	Vapour Absorption Cycle, Simple Vapour Absorption	Ch5	2
	Cycle, Practical Absorption Systems		
8.	Properties of Refrigerants and Absorbents, Absorption	Ch5	2
	Cycle Analysis		
9.	Operation of Absorption Cycles	Ch5	2
10.	Air Refrigeration Systems, Reversed Carnot Cycle, Bell-	Ch6	3
	Colemann Cycle, Actual Bell-Colemann Cycle		
11.	Methods of Air Refrigeration Systems, Simple Air-cooling	Ch6	3
	System, Simple Air Evaporative Cooling System		
12.	Boot-strap Air Cooling System, Regenerative Air Cooling	Ch6	3
	System		
13.	Other Refrigeration Cycles, Thermoelectric Refrigeration	Ch7	4
14.	Vortex tube Refrigeration	Ch7	4
15.	Steam Jet water Vapour Refrigeration System	Ch7	4
16.	Final Exam		

# Scheduling of laboratory and other non-lecture sessions, including online sessions, as appropriate (if applicable)

Week	Торіс	Comments
1,2,3	Illustrative refrigeration unit.	
4,5,6	Mechanical heat pump.	
7,8,9	Diagnosis of faults in vapour compression systems.	
10,11,12	Electrolix refrigerator.	
13,14,15	Thermo-electric refrigeration.	

# Information on out-of-class assignments with due dates for submission

Assignment/Activity	Due Date	Comments
HW	Week 3	Ch3
HW	Week 6	Ch3
HW	Week 9	Ch5
HW	Week 12	Ch6

# **Students' Assessment:**

Students are assessed as follows:

Assessment Tool(s)**	Date	Weight (%)
Exams		18
Quizzes		12
Homework's		10
Lab.		10
Final Exam		50
Total		100

<sup>\*\*</sup> You can modify / add other tools relevant to the course.

<sup>\*</sup> In the comments, you can add the relevant chapter or notes, etc.

#### **Course Outcome Assessment Plan:**

Course SLOs	Teaching/Learning Method(s)	Assessment Tool(s)	Performance Indicators
1	Lectures, tutorials and lab.	E, H, Q, RE	50% pass
2	Lectures and tutorials	E, H, Q	50% pass
3	Lectures, tutorials and lab.	E, H, Q	50% pass
4	Lectures and tutorials	Q, E, RE	50% pass

E: Exam, H: Homework, Q: Quiz, P: Project, DP: Design Project, R: Research, T: Teamwork, PT: Practical Training, FW: Field Work, PR: Presentation, RE: Report, S: Survey, SE: Seminar, W: Workshop, C: Conference, O: Other

# **Teaching and Learning Resources:**

#### Text Book(s):

Refrigeration and air conditioning by Ahmadul Ameen, Prentice-Hall of India, New Delhi, 2007.

Refrigeration and Air Conditioning by S.N.Sapali.

#### **Recommended Readings:**

*Refrigeration and air conditioning* by C.P.Arora.

#### Other Resources:

Laboratory experiments

### Attendance policy:

Attendance is compulsory. A student missing 3% of the total allocated course hours will receive 1<sup>st</sup> warning notice and a student missing 7% will receive 2<sup>nd</sup> warning notice. A student missing 10% will be forced to withdraw and considered failed for the current academic year (in accordance with the university regulations).


# Plagiarism/Cheating:

Students are expected to do their own work. You are allowed to work on assignments in teams only if specified by the instructor. In other words, students are encouraged to communicate about general principles of the course, but all assigned homework must be done on an individual basis. The instructor is available to provide any assistance that you may need. Cheating is considered a serious offense by the university. You should be aware of the severe penalty for cheating.

#### Notes:

Daily homework will be due at the beginning of the next class after it is assigned unless otherwise noted in class. All homework assignments should be turned in before class begins. Work turned in late will be penalized in increments of 10% per day. Work will not be accepted beyond two days late without special coordination affected prior to the due date. Students in this course with disability requiring an accommodation should contact the professor as soon as possible or contact the head of the department.







# College of Engineering Mechanical Engineering Department

# **COURSE SYLLABUS**

**Course Title** 

THERMODYNAMICS II

**Course Code: ME 2307** 

### **COURSE SYLLABUS**

Course Title	Thermodynamics II				
Course Code	ME 2307				
Credit Hours	3				
Pre-requisite(s)	ME 2201 Calculus III, ME 2303 Thermodynamics I				
Co-requisite(s)	ME 2202 Calculus IV				
Semester	2 Year 2021/ <b>2020</b>				
Instructors Name	Asst. Prof. Dr. Saad	Mohammed Ja	alil		
Office Location	Mechanical Engineer	ing Department	– ME110		
Tel. No.	07800842666				
Email	saad.jalil@uoanbar.edu.iq				
Lecture Times	Monday: 08:30–09:30, Thu; 08:30–10:30				
Office Hours	Sunday (08:30-02:30)	, Monday (10:30	0–02:30), Thursday (10:30–02:30)		

# Course Description (as in the Handbook):

Thermodynamics considers an important branch of physics that defines and studies the relationships between heat energy and other forms of energy, which is part of most practical applications that serve mankind. This course introduces the principles and applications of the Second Law of Thermodynamics. It concentrates on: understanding the thermal losses in relation to practical applications; steam and two-phase change systems, ideal gas and processes; using available sources of data such as thermodynamic tables and charts; application and operation of heat engine and heat pump cycles.

### **Course Objectives/Goals (optional):**

This course is an introductory course in Thermodynamics at the undergraduate level. After successfully completing this course, students will understand how to deal essentially with the fundamentals principles of Thermodynamics including thermodynamic systems and properties, relationships between the thermal and physical properties, the various cooling and heating processes in both expansion and compression conditions, the Second Law of Thermodynamics and applications of this law in various single and two-phase cycles. Comprehend how to describe the useful systems depending on their performance. Also, students will be able to apply the principles of Thermodynamics to various fluid and heat transfer problems with some alternative solutions.

### **Course Learning Outcomes (CLO):**

By the end of successful completion of this course, the student will be able to:

- 1. Understand the basic concepts and principles of the Second Law of Thermodynamics.
- 2. To identify and formulate the entropy for single-phase (ideal gas) and two-phase(vapor) working substances.
- 3. Analyze and comprehend the single-phase (Air Cycles) with its reversible and irreversible processes.
- 4. Analyze and comprehend the two-phase (Steam Cycles) with its reversible and irreversible processes.

**Alignment of Course Student Learning Outcomes to Program Student Learning Outcomes** 

CLOs	CLOs		SOs (ABET) / NGOs (INAC)						
2203		1/i	2/ii	6/iii	3/iv	4/ <b>v</b>	7/vi	5/vii	
Understand the basic concepts and principles of the Second	Link	5		5					
Law of Thermodynamics.	Assess	E, Q, H		RE					
To identify and formulate the entropy for single-phase (ideal	Link	5		5					
gas) and two-phase(vapor) working substances.	Assess	E, Q, H		RE					
Analyze and comprehend the single-phase (Air Cycles) with	Link	5		5					
its reversible and irreversible processes.	Assess	E, Q, H		RE					
Analyze and comprehend the two-phase (Steam Cycles) with its reversible and irreversible processes.	Link	5		5					
	Assess	E, Q, H		RE					

Assessment Key- E: Exam, H: Homework, Q: Quiz, P: Project, DP: Design Project, R: Research, T: Teamwork, PT: Practical Training, FW: Field Work, PR: Presentation, RE: Report, S: Survey, SE: Seminar, W: Workshop, C: Conference, O: Other

### **Weekly Distribution of Course Topics/Contents**

Week	Topic	Comments*	CLO
1	The Second Law of Thermodynamics		1
2	Heat Engine and Its Types		1
3	Refrigerators & Heat Pumps		1
4	Entropy		1,2
5	Entropy Of Single Phase (Ideal Gas)		1,2
6	Entropy Of Tow Phase (Vapor)		1,2
7	Heat Engine Cycles		1,3
8	Carnot & Otto Cycles		1,3
9	Brayton & Diesel Cycles		1,3
10	Dual Cycle and Mean Effective Pressure		1,3
11	Steam Cycles (Carnot & Rankine Cycles)		1,4
12	Superheated & Reheated Rankine Cycles		1,4
13	Refrigeration System		1,4
14	Carnot Cycle		1,4
15	Refrigeration Cycles		1,4
	Final Exam		

<sup>\*</sup> In the comments, you can add the relevant chapter or notes, etc.

# Scheduling of laboratory and other non-lecture sessions, including online sessions, as appropriate (if applicable)

Week	Topic	Comments	Course CLO
1	Mechanical Heat Pump.		1,2
2	Mechanical Heat Pump.		1,2
3	Mechanical Heat Pump.		1,2
4	Mechanical Heat Pump.		1,2
5	Steam and Boiling		1,4
6	Steam and Boiling		1,4
7	Steam and Boiling		1,4
8	Steam and Boiling		1,4
9	Measurement of dryness fraction of steam.		1,4
10	Measurement of dryness fraction of steam.		1,4
11	Measurement of dryness fraction of steam.		1,4
12	Measurement of dryness fraction of steam.		1,4
13			
14			
15			

# Information on out-of-class assignments with due dates for submission

Assignment/Activity	Due Date	Comments
HW	Week 3	CH1
HW	Week 6	CH2
HW	Week 9	CH2
HW	Week 12	CH3

### **Students' Assessment:**

Students are assessed as follows:

Assessment Tool(s)**	Date	Weight (%)
Exams		16
Quizzes		12
Homework's		12
Lab		10
Final Exam		50
Total		100

<sup>\*\*</sup> You can modify / add other tools relevant to the course.

#### **Course Outcome Assessment Plan:**

CLOs	Teaching/Learning Method(s)	Assessment Tool(s)	Threshold
Understand the basic concepts and principles of the	Lectures, pictures and	511.0	500/ 2000
Second Law of Thermodynamics.	animation, tutorial, teamwork	E,H,Q	50% pass
Derive, analyze and discuss the forms of energy, and perform the First Laws of Thermodynamics for closed	Lectures, pictures and		
and open systems.	animation, tutorial, teamwork	E,H,Q	50% pass
To identify and formulate the entropy for single-phase	Lectures, pictures and		
(ideal gas) and two-phase(vapor) working substances.	animation, tutorial, teamwork	E,H,Q	50% pass
Perform and understand the two-phase problem (liquid-	Lectures, pictures and		
vapor) and analyze its processes.	animation, tutorial,	E,H,Q	50% pass
	teamwork		

## **Teaching and Learning Resources:**

### Text Book(s):

YUNUS A. CENGEL and MICHAEL A. BOLES" Thermodynamics an Engineering Approach".

#### **Recommended Readings:**

- 1. SONNTAG, BORGNAKKE and VAN WYLEN" Fundamental of Thermodynamics".
- 2. MERLE C. POTTER and CRAIG W. SOMERTON "Engineering thermodynamics".
- 3. T.D. ESTOP A. MCCNKEY "Applied Thermodynamics".
- 4. RAYNER JOEL "Basic Engineering Thermodynamics".

#### Other Resources:

Online resources

### **Attendance policy:**

Attendance is compulsory. A student missing 4% of the total allocated course hours will receive 1<sup>st</sup> warning notice, a student missing 6% will receive 2<sup>nd</sup> warning notice, and will receive 3<sup>rd</sup> warning notice as final warning notice. A student missing 10% will be forced to withdraw and considered failed for the current academic year in this course (in accordance with the university regulations).


### Plagiarism/Cheating:

Students are expected to do their own work. You are allowed to work on assignments in teams only if specified by the instructor. In other words, students are encouraged to communicate about general principles of the course, but all assigned homework must be done on an individual basis. The instructor is available to provide any assistance that you may need. Cheating is considered a serious offense by the university. You should be aware of the severe penalty for cheating.

#### Notes:

All lecture notes will be uploaded to the department website and continuously posted in the course google classroom. Daily homework will be due at the beginning of the next class after it is assigned unless otherwise noted in class. All homework assignments should be turned in before class begins. Work will not be accepted beyond the due date. Written work must be done independently and must accurately represent the work of the student. All exams and quizzes are to be completed independently.







College of Engineering

**COURSE SYLLABUS** 

# **COURSE TITLE**

**Engineering of Metallurgy Course Code: ME 2304** 

2<sup>st</sup> Semester, 2021 / 2020

## **COURSE SYLLABUS**

Course Title	Engineering of Metallurgy					
Course Code	ME 2304					
Credit Hours	5	5				
Pre-requisite(s)	ME 1301					
Co-requisite(s)						
Semester	2 Year 2021/ <b>2020</b>					
Instructors Name	Rashaq Abdullah M	Iohammed Ms	SC			
Office Location						
Tel. No.	07904560245					
Email	rashaqabdullah@uoanbar.edu.iq					
Lecture Times	10:30 AM-12:30 AM, S and 8:30AM-10:30AM W					
Office Hours	8:30 AM-11:30 AM	I M and 8:30 F	PM-1:30 PM, T			

# Course Description (as in the catalogue):

Structure of Metals: Crystalline structure of metals Grains and grain boundaries, Nucleation and dendritic growth, Influence of solidification conditions on structure and properties. Defection cast metals

## **Course Objectives**

- 1. To provide an understanding of the crystalline structure of metals.
- 2. Knowing the Iron/ Carbon phase diagram and the effect of rapid cooling,
- 3. To know what is the Thermal Equilibrium Diagrams?
- 4. To know the Heat Treatment processes, stress relieving, Annealing, full annealing, incomplete annealing, Isothermal annealing, diffusing annealing (homogenizing) annealing of casting, spherioidosing.

### **Course Learning Outcomes**

After successful completion of this course, the students will be able to:

- 1. explain the basic concepts of metallurgy.
- 2. Understand of the crystalline structure, and relate chemical composition, structure and properties of metallic materials.
- 3. Adjust the structure and properties of metallic materials according to their applications.
- 4. Describe and understand Thermal Equilibrium Diagrams, Iron/ Carbon phase diagram and Heat Treatment processes

**Alignment of Course Student Learning Outcomes to Program Student Learning Outcomes** 

CLOs	CLOs		SOs (ABET) / NGOs (INAC)						
CEOS		1/i	2/ii	6/iii	3/iv	4/v	7/vi	5/vii	
explain the basic concepts of metallurgy	Link	2		3					
	Assess	Q,E		Q,E					
Understand of the crystalline structure, and	Link	2		<mark>3</mark>					
relate chemical composition, structure and properties of metallic materials	Assess	Q,E		Q,E					
3. Adjust the	Link	3		4					
structure and properties of metallic materials according to their applications.	Assess	Q,E		Q,E					
4. Describe and understand Thermal	Link	3		4					
Equilibrium Diagrams, Iron/ Carbon phase diagram and Heat Treatment processes	Assess	Q,E,H		Q,E,H					

CLOs		9	SOs (ABET) / NO	GOs (IN	AC)	
	Link					
	Assess					
	Link					
	Assess					

Assessment Key- E: Exam, H: Homework, Q: Quiz, P: Project, DP: Design Project, R: Research, T: Teamwork, PT: Practical Training, FW: Field Work, PR: Presentation, RE: Report, S: Survey, SE: Seminar, W: Workshop, C: Conference, O: Other

# **Weekly Distribution of Course Topics/Contents**

Week	Торіс	Comments*	CLO
1.	crystal structure	Ch 1	1
2.	DENSITY COMPUTATIONS and	Ch 1	1,2
3.	Crystallographic Points, Directions, and Planes	Ch 1	1,2
4.	Alloying and SOLIDIFICATION OF METALS	Ch 2	1,2,3,4
5.	Alloying and SOLIDIFICATION OF METALS	Ch 2	1,2,3,4
6.	Alloying and SOLIDIFICATION OF METALS	Ch 2	1,2,3,4
7.	The Iron–Carbon System	Ch 3	1,2,3,4
8.	The Iron–Carbon System	Ch 3	1,2,3,4
9.	The Iron–Carbon System	Ch 3	1,2,3,4
10.	The Iron–Carbon System	Ch 3	1,2,3,4
11.	Cast Iron	Ch 4	1,2,3,4
12.	Cast Iron	Ch 4	1,2,3,4
13.	Heat Treatment	Ch 5	1,2,3,4
14.	Heat Treatment	Ch 5	1,2,3,4
15.	Heat Treatment	Ch 5	1,2,3,4
16.	Final Exam		

<sup>\*</sup> In the comments, you can add the relevant chapter or notes, etc.

# Scheduling of laboratory and other non-lecture sessions, including online sessions, as appropriate (if applicable)

Week	Topic	Comments	CLO
1	Learn the correct steps to prepare a sample for		1
	microscopy		

2	Learn the correct steps to prepare a sample for microscopy	1
3	Learn the correct steps to prepare a sample for microscopy	1
4	Learn the correct steps to prepare a sample for microscopy	1
5	Learn the correct steps to check the hardness of metals	1,2
6	Learn the correct steps to check the hardness of metals	1,2
7	Learn the correct steps to check the hardness of metals	1,2
8	Studying the effect of increasing the percentage of carbon on the mechanical properties and microstructure of steel	1,2,3,4
9	Studying the effect of increasing the percentage of carbon on the mechanical properties and microstructure of steel	1,2,3,4
10	Studying the effect of increasing the percentage of carbon on the mechanical properties and microstructure of steel	1,2,3,4
11	Studying the effect of increasing the percentage of carbon on the mechanical properties and microstructure of steel	1,2,3,4
12	Studying the effect of increasing the percentage of carbon on the mechanical properties and microstructure of steel	1,2,3,4
13	Studying the effect of increasing the percentage of carbon on the mechanical properties and microstructure of steel	1,2,3,4
14	Studying the effect of heat treatments on the mechanical properties and microstructure of steel	1,2,3,4
15	Studying the effect of heat treatments on the mechanical properties and microstructure of steel	1,2,3,4

# Information on out-of-class assignments with due dates for submission

Assignment/Activity	Due Date	Comments
---------------------	----------	----------

Q	Week 3
Q	Week 4
Q	Week 5
HW	Week 6
E	Week 7
Q	Week 8
Q	Week 9
Q	Week 10
HW	Week 11
E	Week 13
Q	Week 14
Q	Week 15

### **Students' Assessment:**

Students are assessed as follows:

Assessment Tool(s)**	Date	Weight (%)	
Exams		20	
Quizzes		10	
Homework's		10	
Lab		10	
Final Exam		50	
Total		100	

<sup>\*\*</sup> You can modify / add other tools relevant to the course.

### **Course Outcome Assessment Plan:**

CLOs	Teaching/Learning Method(s)	Assessment Tool(s)	Threshold
explain the basic concepts of metallurgy	Lectures and tutorials	E,H,Q,	50% pass
	20010100 0110 101011011	р	00 / 0 Page
Design shafts for static and variable stresses and estimate stress concentration.	Lectures and tutorials	E,H,Q,	50% pass
	Loota oo ana tatonalo	р	00 / 0 Pagg
Understand of the crystalline structure, and relate chemical composition, structure and properties of metallic	Lectures and tutorials	E,H,Q,	50% pass
materials		р	
Design of welding, bonding and other permanent joints	Lectures and tutorials	E,H,Q,	50% pass

# **Teaching and Learning Resources:**

## **Text Book(s):**

1- Materials Science and Engineering An Introduction by William D. Callister, Jr..

.

### **Recommended Readings:**

- 1. The metallurgy: structure, properties and heat treatment by D. J. D. and L. A. O.
- 2. Materials and Processes in Manufacturing by E.P Degarmo

### Attendance policy:

Attendance is compulsory. A student missing 3% of the total allocated course hours will receive 1<sup>st</sup> warning notice and a student missing 7% will receive 2<sup>nd</sup> warning notice. A student missing 10% will be forced to withdraw and considered failed for the current academic year (in accordance with the university regulations).

### Plagiarism/Cheating:

Students are expected to do their own work. You are allowed to work on assignments in teams only if specified by the instructor. In other words, students are encouraged to communicate about general principles of the course, but all assigned homework must be done on an individual basis. The instructor is available to provide any assistance that you may need. Cheating is considered a serious offense by the university. You should be aware of the severe penalty for cheating.

### **Notes:**

All lecture notes will be posted in the google classroom. Daily homework will be due at the beginning of the next class after it is assigned unless otherwise noted in class. All homework assignments should be turned in before class begins. Work will not be accepted beyond the due date. Written work must be done independently and must accurately represent the work of the student. All exams and quizzes are to be completed independently.